WENTZVILLE R-IV SCHOOL DISTRICT ST. CHARLES COUNTY, MISSOURI AUDITED FINANCIAL STATEMENTS JUNE 30, 2018

WENTZVILLE R-IV SCHOOL DISTRICT TABLE OF CONTENTS

FINANCIAL SECTION	PAGE
Independent Auditor's Report	1-2
BASIC FINANCIAL STATEMENTS	
Government-Wide Financial Statements:	
Statement of Net Position - Modified Cash Basis	3
Statement of Activities – Modified Cash Basis	4
Fund Financial Statements – Governmental Funds:	
Balance Sheet – Modified Cash Basis - All Governmental Funds	5
Statement of Revenues, Expenditures and Changes in Fund Balances – Modified Cash Basis - All Governmental Funds	6
Reconciliation of the Governmental Funds Balance Sheet with the Government-Wide Statement of Net Position – Modified Cash Basis	7
Reconciliation of the Governmental Funds Statement of Revenues, Expenditures and Changes in Fund Balances with the Government-Wide Statement of Activities – Modified Cash Basis	8
Notes to the Financial Statements	9-30
SUPPLEMENTARY INFORMATION	
Budgetary Comparison Schedule – Modified Cash Basis – General Fund	31
Budgetary Comparison Schedule – Modified Cash Basis – Special Revenue Fund	32
Budgetary Comparison Schedule – Modified Cash Basis – Debt Service Fund_	33
Budgetary Comparison Schedule – Modified Cash Basis –Capital Projects Fund_	34
Budgetary Comparison Schedule – Modified Cash Basis – All Governmental Funds	35
Notes to the Budgetary Comparison Schedules	36
Other Post-Employment Benefits	37

WENTZVILLE R-IV SCHOOL DISTRICT TABLE OF CONTENTS

STATE COMPLIANCE SECTION

Independent Accountant's Report on Management's Assertions	
About Compliance with Specified Requirements of Missouri State Laws and Regulations	38
Schedule of Selected Statistics	39-41
Schedule of State Findings	42
FEDERAL COMPLIANCE SECTION	
Report on Internal Control Over Financial Reporting and on Compliance and Other Matters Based on an Audit of Financial Statements Performed in Accordance With <i>Government Auditing Standards</i>	43-44
Report on Compliance for Each Major Federal Program and Report On Internal Control over Compliance Required by the Uniform Guidance	45-46
Schedule of Expenditures of Federal Awards	47
Notes to the Schedule of Expenditures of Federal Awards	48-49
Schedule of Findings and Questioned Costs_	50-51
Summary Schedule of Prior Year Findings	52





MEMBERS OF MISSOURI SOCIETY OF CPA'S AMERICAN INSTITUTE OF CPA'S

CERTIFIED PUBLIC ACCOUNTANTS

INDEPENDENT AUDITOR'S REPORT

To the Members of the Board of Education Wentzville R-IV School District

Report on the Financial Statements

We have audited the accompanying modified cash basis financial statements of the governmental activities and each major fund of Wentzville R-IV School District ("District"), Missouri, as of and for the year ended June 30, 2018, and the related notes to the financial statements, which collectively comprise the District's basic financial statements as listed in the table of contents.

Management's Responsibility for the Financial Statements

Management is responsible for the preparation and fair presentation of these financial statements in accordance with the modified cash basis of accounting described in Note I; this includes determining that the modified cash basis of accounting is an acceptable basis for the preparation of the financial statements in the circumstances. Management is also responsible for the design, implementation, and maintenance of internal control relevant to the preparation and fair presentation of financial statements that are free from material misstatement, whether due to fraud or error.

Auditor's Responsibility

Our responsibility is to express opinions on these financial statements based on our audit. We conducted our audit in accordance with auditing standards generally accepted in the United States of America and the standards applicable to financial audits contained in *Government Auditing Standards*, issued by the Comptroller General of the United States. Those standards require that we plan and perform the audit to obtain reasonable assurance about whether the financial statements are free from material misstatement.

An audit involves performing procedures to obtain audit evidence about the amounts and disclosures in the financial statements. The procedures selected depend on the auditor's judgment, including the assessment of the risks of material misstatement of the financial statements, whether due to fraud or error. In making those risk assessments, the auditor considers internal control relevant to the entity's preparation and fair presentation of the financial statements in order to design audit procedures that are appropriate in the circumstances, but not for the purpose of expressing an opinion on the effectiveness of the entity's internal control. Accordingly, we express no such opinion. An audit also includes evaluating the appropriateness of accounting policies used and the reasonableness of significant accounting estimates made by management, as well as evaluating the overall presentation of the financial statements.

We believe that the audit evidence we have obtained is sufficient and appropriate to provide a basis for our audit opinions.

Opinions

In our opinion, the financial statements referred to above present fairly, in all material respects, the respective modified cash basis financial position of the governmental activities and each major fund of the District as of June 30, 2018, and the respective changes in modified cash basis financial position thereof for the year then ended in accordance with the modified cash basis of accounting described in Note I.

Basis of Accounting

We draw attention to Note I of the financial statements, which describes the basis of accounting. The financial statements are prepared on a modified cash basis of accounting, which is a basis of accounting other than accounting principles generally accepted in the United States of America. Our opinions are not modified with respect to this matter.

Other Matters

Report on Supplementary and Other Information

Our audit was conducted for the purpose of forming opinions on the financial statements that collectively comprise the District's basic financial statements. The budgetary comparison schedules and the schedule of expenditures of federal awards, as required by Title 2 *U.S. Code of Federal Regulations Part 200, Uniform Administrative Requirements, Cost Principles, and Audit Requirements for Federal Awards* are presented for purposes of additional analysis and are not a required part of the basic financial statements.

The Budgetary Comparison Schedules presented on pages 31 through 35 and the schedule of expenditures of federal awards presented on page 47 are the responsibility of management and were derived from and relate directly to the underlying accounting and other records used to prepare the basic financial statements. Such information has been subjected to the auditing procedures applied in the audit of the basic financial statements and certain additional procedures, including comparing and reconciling such information directly to the underlying accounting and other records used to prepare the basic financial statements or to the basic financial statements themselves, and other additional procedures in accordance with auditing standards generally accepted in the United States of America. In our opinion, the budgetary comparison schedules and the schedule of expenditures of federal awards are fairly stated, in all material respects, in relation to the basic financial statements as a whole.

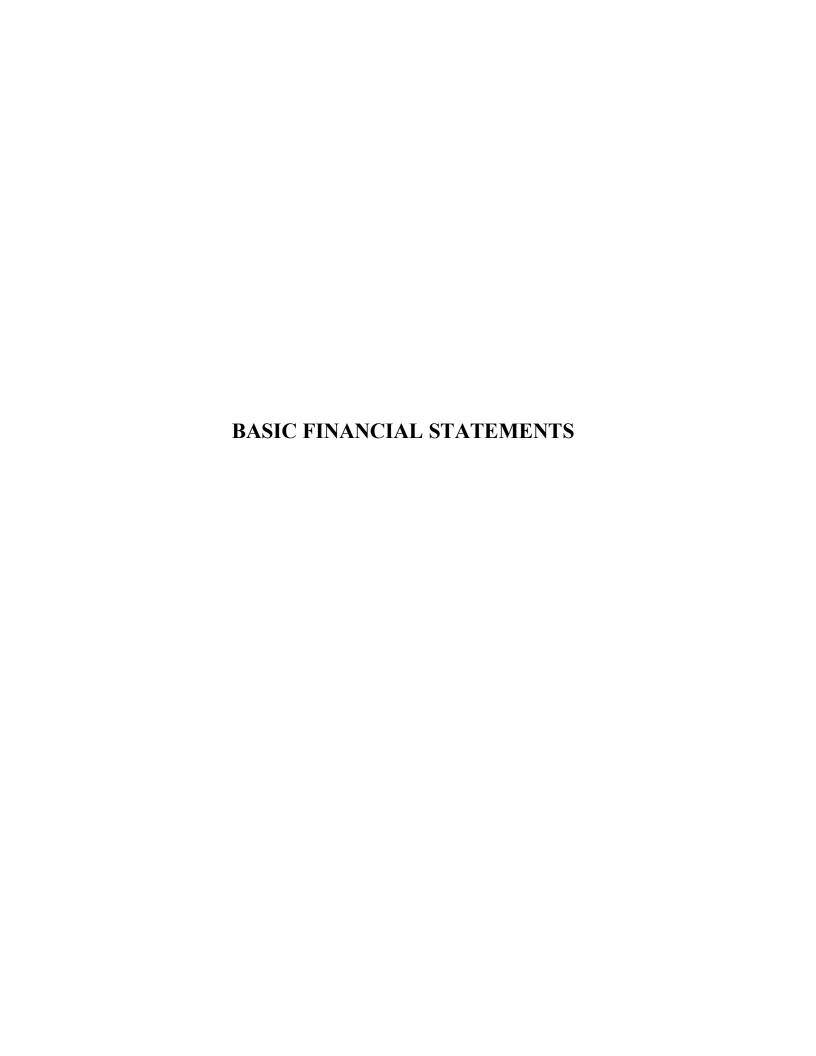
Other Reporting Required by Government Auditing Standards

In accordance with Government Auditing Standards, we have also issued our report dated November 30, 2018, on our consideration of the District's internal control over financial reporting and on our tests of its compliance with certain provisions of laws, regulations, contracts, and grant agreements and other matters. The purpose of that report is solely to describe the scope of our testing of internal control over financial reporting and compliance and the results of that testing, and not to provide an opinion on the effectiveness of the District's internal control over financial reporting or on compliance. That report is an integral part of an audit performed in accordance with Government Auditing Standards in considering the District's internal control over financial reporting and compliance.

Daniel Jones & Associates

DANIEL JONES & ASSOCIATES, P.C. CERTIFIED PUBLIC ACCOUNTANTS ARNOLD, MISSOURI

November 30, 2018



Wentzville R-IV School District Statement of Net Position - Modified Cash Basis As of June 30, 2018

	Governmental Activities		
Assets			
Current Assets:			
Cash and Cash Equivalents (Note II)	\$	83,005,844.32	
Investments		-	
Total Current Assets		83,005,844.32	
Restricted Assets:			
Debt Service			
Cash		38,214,219.65	
Total Restricted Assets		38,214,219.65	
Total Assets	\$	121,220,063.97	
Liabilities			
Payroll Liabilities		4,021,026.84	
Net Position			
Restricted for:			
Debt Service		38,214,219.65	
Professional Development		133,313.33	
Employee Section 125 Plan		10,793.15	
Unrestricted		78,840,711.00	
Total Net Position		117,199,037.13	
Total Net Position and Liabilities	\$	121,220,063.97	

Wentzville R-IV School District Statement of Activities - Modified Cash Basis For the Year Ended June 30, 2018

				Pro	ogram Revenues				Expenses) Revenue and Changes in Net Position
				- 110	gram Revenues	C	apital	-	rect i osition
d m	T	(Charges for	_	erating Grants		ints and		
nctions/Programs vernmental Activities:	Expenses		Services	and	d Contributions	Cont	ributions	Gove	ernmental Activitie
Instruction	¢ 100 740 217 00	\$	133,773.47	\$	80,848,018.77	\$		\$	(27 767 525 64
Attendance	\$108,749,317.88	Ф	133,//3.4/	Ф	00,040,010.//	Ф	-	Ф	(27,767,525.64 (1,576,250.02
Guidance	1,576,250.02		-		-		-		
	5,569,711.86		-		-		-		(5,569,711.86
Health, Psych Speech and Audio	2,644,080.92		-		2.006.242.26		-		(2,644,080.92
Improvement of Instruction	2,633,129.79		-		2,996,242.36		-		363,112.57
Professional Development	670,070.66		-		-		-		(670,070.66
Media Services (Library)	3,062,803.88		-		-		-		(3,062,803.88
Board of Education Services	962,821.21		-		-		-		(962,821.21
Executive Administration	804,182.04		-		-		-		(804,182.04
Building Level Administration	9,917,525.13		-		-		-		(9,917,525.13
Business Central Service	1,547,515.16		-		-		-		(1,547,515.16
Operation of Plant	19,714,196.58		-		-		-		(19,714,196.58
Security Services	285,793.85		-		-		-		(285,793.85
Pupil Transportation	10,307,461.63		-		1,648,486.00		-		(8,658,975.63
Food Services	6,095,346.13		3,845,822.40		1,866,247.82		_		(383,275.91
Central Office Support Services	3,323,066.81		-		-		_		(3,323,066.81
Other Supporting Services	-,,		_		_		_		_
Adult Education	_								
Community Services	1,746,060.40		2,760,737.89		-		-		1,014,677.49
Capital Outlay	14,125,307.72		2,700,737.09		-		-		
Debt Service:	14,123,307.72		-		-		-		(14,125,307.72
	11 250 000 00								(11.250.000.00
Principal Retirement	11,250,000.00		-		-		-		(11,250,000.00
Interest and Fiscal Charges	8,939,648.43	_	-		-	_			(8,939,648.43
Total Governmental Activities	\$213,924,290.10	\$	6,740,333.76	\$	87,358,994.95	\$		\$	(119,824,961.39
General Revenues: Property Taxes, levied for general purp Property Taxes, levied for debt service Other Taxes Sale of Bonds									79,808,057.4 18,123,596.1 12,776,162.0
									-
Sale of Refunding Bonds									11,075,000.00
Prop C - Sales Tax									14,991,583.2
Federal, State and County aid not restri	cted to specific purposes								181,937.8
Interest and Investment earnings									2,780,064.4
Miscellaneous									2,679,415.2
Subtotal, General Revenues									142,415,816.5
Change in Net Position									22,590,855.15
Net Position, July 1, 2017									94,608,181.9
Net Position, June 30, 2018								\$	117,199,037.13

Wentzville R-IV School District Balance Sheet - Modified Cash Basis All Governmental Funds As of June 30, 2018

	General Fund	Special Revenue Fund	Debt Service Fund	Capital Projects Fund	Total Governmental Funds
ASSETS Cash and Cash Equivalents (Note II)	\$ 59,376,200.72	\$ 2,366,836.77	\$ -	\$ 21,262,806.83	\$ 83,005,844.32
Investments	\$ 39,370,200.72	\$ 2,300,630.77	5 -	\$ 21,202,800.83	\$ 65,005,644.52
Investments - Amount Held in Escrow	_	_	_	_	_
Restricted Cash - Debt Service	_	_	38,214,219.65	_	38,214,219.65
Total Assets	\$ 59,376,200.72	\$ 2,366,836.77	\$ 38,214,219.65	\$ 21,262,806.83	\$ 121,220,063.97
LIABILITIES AND FUND BALANCES					
Liabilities					
Payroll Liabilities	4,021,026.84	-	-	-	4,021,026.84
Total Liabilities	4,021,026.84	-	-	-	4,021,026.84
Fund Balances					
Restricted for:					
Debt Service	-	-	38,214,219.65	-	38,214,219.65
Employee Section 125 Plan	10,793.15	-	-	-	10,793.15
Professional Development	133,313.33	-	-	-	133,313.33
Committed for:					
Student Scholarships	-	-	-	-	-
Assigned to:					
Capital Projects	-	-	-	21,262,806.83	21,262,806.83
Special Revenue Fund	-	2,366,836.77	-	-	2,366,836.77
Unassigned	55,211,067.40	-	-	-	55,211,067.40
Total Fund Balances	55,355,173.88	2,366,836.77	38,214,219.65	21,262,806.83	117,199,037.13
Total Liabilities and Fund Balances	\$ 59,376,200.72	\$ 2,366,836.77	\$ 38,214,219.65	\$ 21,262,806.83	\$ 121,220,063.97

Wentzville R-IV School District Statement of Revenues, Expenditures and Changes in Fund Balances - Modified Cash Basis All Governmental Funds For the Year Ended June 30, 2018

	General Fund	Special Revenue Fund	Debt Service Fund	Capital Projects Fund	Total Governmental Funds
Revenues	General Fund	- Tunu	- Fund	- Fund	ruius
Local Sources	\$ 64,385,595.74	\$ 30,481,815.85	\$ 20,102,525.52	\$ 19,387,668.00	\$ 134,357,605.11
County Sources	1,525,333.20	1,074,455.38	427,641.40	266,153.58	3,293,583.56
State Sources	11,622,176.55	66,217,244.27	3,775,000.00	689,114.89	82,303,535.71
Federal Sources	2,814,334.98	2,276,717.59	141,622.56	4,722.00	5,237,397.13
TOTAL REVENUES	80,347,440.47	100,050,233.09	24,446,789.48	20,347,658.47	225,192,121.51
Expenditures					
Current					
Regular Instruction	20,707,158.40	87,635,957.80	-	406,201.68	108,749,317.88
Attendance	1,576,250.02	-	-	-	1,576,250.02
Guidance	338,411.51	5,231,300.35	-	-	5,569,711.86
Health, Psych Speech & Audio	2,644,080.92	-	-	-	2,644,080.92
Improvement of Instruction	908,823.78	1,724,306.01	-	-	2,633,129.79
Professional Development	447,588.37	222,482.29	-	-	670,070.66
Media Services	1,417,307.52	1,645,496.36	-	-	3,062,803.88
Board of Education Services	962,821.21	-	-	-	962,821.21
Executive Administration	391,185.36	412,996.68	-	-	804,182.04
Building Level Administration	3,569,796.89	6,346,062.35	-	1,665.89	9,917,525.13
Business Central Services	1,537,138.16	-	-	10,377.00	1,547,515.16
Operation of Plant	15,519,879.35	-	-	4,194,317.23	19,714,196.58
Security Services	285,793.85	-	-	· · · · · -	285,793.85
Pupil Transportation	9,066,842.78	-	_	1,240,618.85	10,307,461.63
Food Service	6,017,140.85	-	_	78,205.28	6,095,346.13
Central Office Support Services	2,727,491.56	479,852.78	_	115,722.47	3,323,066.81
Other Supporting Services	_,,_,,,	-	_	-	-
Community Services	1,565,837.47	104,934.23	_	75,288.70	1,746,060.40
Capital Outlay	601,848.45		_	13,523,459.27	14,125,307.72
Debt Service:	001,0101			15,525,157127	11,120,007172
Principal	_	_	11,250,000.00	_	11,250,000.00
Interest and Charges	_	_	5,130,819.80	3,808,828.63	8,939,648.43
Total Expenditures	70,285,396.45	103,803,388.85	16,380,819.80	23,454,685.00	213,924,290.10
Excess (deficiency) of revenues over expenditures	10,062,044.02	(3,753,155.76)	8,065,969.68	(3,107,026.53)	11,267,831.41
Other Financing Sources (Uses)					
Transfers	(5,078,205.28)	-	_	5,078,205.28	_
Sale of Bonds	(=,0,0,0,000	-	_	-,-,-,	_
Net Insurance Recovery	5,920.00	_	_	_	5,920.00
Sale of School Buses	-	_	_	94,300.00	94,300.00
Sale of Other Property	4,847.27	_	_	9,183.00	14,030.27
Refunding Bonds	,0 .,127	_	11,075,000.00	-,105.00	11,075,000.00
Tuition from other Districts	_	_	-	_	-
Area Voc Fees from Other LEAS	_	_	_	_	_
Contracted Educational Services	103,903.27				103,903.27
Trans from other LEAS Non-Handi	29,870.20	_	_	_	29,870.20
Trans from other LEAS for Handi	25,670.20	_	_	_	27,670.20
Trans from other LEAS for ECSE Handi	- -	-	-	-	-
Total Other Financing Sources (Uses)	(4,933,664.54)	-	11,075,000.00	5,181,688.28	11,323,023.74
NET CHANGE IN FUND BALANCES	5,128,379.48	(3,753,155.76)	19,140,969.68	2,074,661.75	22,590,855.15
Fund Balances, July 1, 2017	50,226,794.40	6,119,992.53	19,073,249.97	19,188,145.08	94,608,181.98
Fund Balances, June 30, 2018	\$ 55,355,173.88	\$ 2,366,836.77	\$ 38,214,219.65	\$ 21,262,806.83	\$ 117,199,037.13

Wentzville R-IV School District Reconciliation of the Governmental Funds Balance Sheet with the Government-Wide Statement of Net Position - Modified Cash Basis June 30, 2018

Total Fund Balance - Governmental Funds \$ 117,199,037.13

Amounts reported for governmental activities in the statement of activities are different because:

There are no items of reconciliation.

Total Net Position - Governmental Activities \$ 117,199,037.13

Wentzville R-IV School District

Reconciliation of the Governmental Funds Statement of Revenues, Expenditures and Changes in Fund Balances with the Government-Wide Statement of Activities - Modified Cash Basis For the Year Ended June 30, 2018

Total net change in fund balances - governmental funds	\$ 22,590,855.15
There are no items of reconciliation.	<u> </u>
Change in net position of governmental activities	\$ 22,590,855,15

I. SUMMARY OF SIGNIFICANT ACCOUNTING POLICIES

The Wentzville R-IV School District ("District") operates under the regulations pursuant to Section 162.092 RSMo of the Public School Laws of Missouri, which designates a Board of Education to act as the governing authority. The District operates as a "six director" District (with seven members of the Board of Education). The District provides educational services.

As discussed further in Note I, these financial statements are presented on the modified cash basis of accounting. This modified cash basis of accounting differs from accounting principles generally accepted in the United States of America (GAAP). Generally accepted accounting principles include all relevant Governmental Accounting Standards Board (GASB) pronouncements.

A. Principles Determining the Scope of Reporting Entity

In evaluating how to define the District, for financial reporting purposes, management has considered all potential component units. A decision whether to include a potential component unit in the reporting entity would be made by applying criteria set forth in GAAP. The basic, but not the only, criterion for including a potential component unit within the reporting entity is the governing body's ability to exercise oversight responsibility. The most significant manifestation of this ability is financial interdependency. Other manifestations of the ability to exercise oversight responsibility include but are not limited to, the selection of governing authority, the designation of management, the ability to significantly influence operations and accountability for fiscal matters. The other criterion used to evaluate potential component units for inclusion or exclusion from the reporting entity is the existence of special financing relationships, regardless of whether the District is able to exercise oversight responsibilities. Based upon the application of these criteria, the following is a brief review of each potential component unit addressed in defining the District's reporting entity.

Excluded from the reporting entity:

Public School Retirement System of Missouri, and the Non-Teacher School Employee Retirement System. These potential component units have been appointed jointly by the participating school district's governing bodies. These are independent units that select management, staff, set user charges, establish budgets and control all aspects of its daily activity.

The District has determined that no other outside agency meets the above criteria and, therefore, no other agency has been included as a component unit in the District's financial statements. In addition, the District is not aware of any entity which would exercise such oversight which would result in the District being considered a component unit of the entity.

B. Fund Accounting

The accounts of the District are organized on the basis of legally established funds, each of which is considered a separate accounting entity. The operations of each fund are accounted for with a separate set of self-balancing accounts that comprise its assets, liabilities, fund balance, revenues and expenditures/expenses on the modified cash basis of accounting. District resources are allocated to, and accounted for, in individual funds based upon the purposes for which they are to be spent and the means by which spending activities are controlled. The following fund types are used by the District:

I. SUMMARY OF SIGNIFICANT ACCOUNTING POLICIES (continued)

B. <u>Fund Accounting</u> (concluded)

Governmental Fund

Governmental Funds are those through which most of the District's functions are financed. The District's expendable financial resources are accounted for through Governmental Funds. The measurement focus is determined upon changes in the financial position rather than upon net income determination. The following are the District's governmental fund types, each of which the District considers to be a major fund.

General Fund

This fund is the general operating fund of the District and accounts for expenditures for non-certified employees, pupil transportation costs, operation of plant, fringe benefits, student body activities, community services, the food service program, and any expenditures not required or permitted to be accounted for in other funds.

Special Revenue Fund

A special revenue fund accounts for revenues derived from specific taxes or other earmarked revenue sources. The special revenue fund accounts for expenditures for certified employees involved in administration and instruction, and includes revenues restricted by the state and local tax levy allocations for the payment of teacher salaries and certain benefits.

Debt Service Fund

This fund is used to account for the accumulation of resources for, and the payment of, principal, interest and fiscal charges on long-term debt.

Capital Projects Fund

This fund is used to account for the proceeds of long-term debt, taxes and other revenues restricted for acquisition or construction of major capital assets and all other capital outlay.

C. <u>Basis of Presentation</u>

Government-wide Financial Statements

The statement of net position and the statement of activities present financial information about the District as a whole. These statements include the financial activities of the primary government. Governmental activities generally are financed through taxes, intergovernmental revenues, and other non-exchange transactions.

The statement of net position presents the financial condition of the governmental activities of the District at year-end. The statement of activities presents a comparison between direct expenses and program revenues for each function of the District's governmental activities.

I. SUMMARY OF SIGNIFICANT ACCOUNTING POLICIES (continued)

C. <u>Basis of Presentation</u> (continued)

Government-wide Financial Statements (concluded)

Direct expenses are those that are specifically associated with and are clearly identifiable to a particular function. Amounts reported as *program revenues* include (a) charges paid by the students for tuition, fees, or goods and services offered by the programs and (b) grants and contributions that are restricted to meeting the operational or capital requirements of a particular program.

Revenues not classified as *program revenues* are presented as general revenues and include all property taxes. The comparison of direct expenses with program revenues identifies the extent to which each governmental function is self-financing or draws from the general revenues of the District.

Fund Financial Statements

The governmental fund financial statements present fund balances based on classifications that comprise a hierarchy based primarily on the extent to which the District is bound to honor constraints on the specific purposes for which amounts in the respective governmental funds can be spent. The classifications used in the governmental fund financial statements are as follows:

- Nonspendable Fund Balance consists of funds that cannot be spent due to their form (e.g., inventories and prepaids) or funds that legally or contractually must remain intact. The District did not have any nonspendable resources as of June 30, 2018.
- Restricted Fund Balance consists of funds that are mandated for a specific purpose by external parties, constitutional provisions or enabling legislation. Debt service resources are to be used for future servicing of the District held bonds and are restricted through debt covenants.
- <u>Committed Fund Balance</u> consists of funds that are set aside for a specific purpose by the District's highest level of decision making authority, which is the Board of Education. Formal action must be taken prior to the end of the fiscal year, such as a vote from the Board of Education. The same formal action must be taken to remove or change the limitations placed on the funds.
- <u>Assigned Fund Balance</u> consists of funds that are set aside with the intent to be used for a specific purpose by the District's highest level of decision making authority which is the Board of Education, or a body or official, like the Superintendent or Chief Financial Officer, that has been given the authority to assign funds. Assigned funds cannot cause a deficit in unassigned fund balance. This classification includes the remaining positive fund balance of all governmental funds except for the General Fund.

I. SUMMARY OF SIGNIFICANT ACCOUNTING POLICIES (continued)

C. <u>Basis of Presentation</u> (concluded)

Fund Financial Statements (concluded)

<u>Unassigned Fund Balance</u> consists of excess funds that have not been classified in the
previous four categories. All funds in this category are considered spendable resources.
This category also provides the resources necessary to meet unexpected expenditures
and revenue shortfalls.

The District would typically use Restricted fund balances first, followed by Committed resources, and then Assigned resources, as appropriate opportunities arise, but reserves the right to selectively spend Unassigned resources first to defer the use of these other classified funds.

As of June 30, 2018, fund balance components other than unassigned fund balances consist of the following:

	Nons	pendable	Restricted		Committed		Assigned	
General Fund	\$	-	\$	144,106.48	\$	-	\$	-
Special Revenue/								
(Teacher) Fund		-		-		-		2,366,836.77
Debt Service Fund		-	3	38,214,219.65		-		-
Capital Projects Fund					-			21,262,806.83
Total	\$	-	\$ 3	38,358,326.13	\$	-	\$	23,629,643.60

D. <u>Basis of Accounting</u>

The financial statements are presented on a modified cash basis of accounting, which is a basis of accounting other than accounting principles generally accepted in the United States of America (GAAP) as established by the Governmental Accounting Standards Board. This basis of accounting involves modifications to the cash basis of accounting to report in the statement of net position or balance sheet cash transactions or events that provide a benefit or result in an obligation that covers a period greater than the period in which the cash transaction or event occurred. Such reported balances include investments and short-term liabilities arising from cash transactions or events.

This modified cash basis of accounting differs from GAAP primarily because certain assets and their related revenues (such as accounts receivable and revenue for billed or provided services not yet collected, and other accrued revenue and receivables) and certain liabilities and their related expenses or expenditures (such as accounts payable and expenses for goods or services received but not yet paid, and other accrued expenses and liabilities) are not recorded in these financial statements. In addition, other economic assets, deferred outflows, liabilities, and deferred inflows that do not arise from a cash transaction or event (such as donated assets and postemployment benefit obligations) are not reported, and the measurement of reported assets and liabilities does not involve adjustment to fair value.

I. SUMMARY OF SIGNIFICANT ACCOUNTING POLICIES (continued)

D. <u>Basis of Accounting</u> (concluded)

If the District utilized the basis of accounting recognized as generally accepted in the United States, the fund financial statements for governmental funds would use the modified accrual basis of accounting, and the fund financial statements for proprietary fund types (if any) would use the accrual basis of accounting. All government-wide financial statements would be presented on the accrual basis of accounting.

E. Pooled Cash and Temporary Investments

Cash resources are combined to form a pool of cash and temporary investments which are managed by the District Treasurer, except resources from the Debt Service Fund, as state law requires these deposits to be separately maintained. Cash and cash equivalents have a maturity date of less than three months or are highly liquid. Investments have terms longer than three months and are not able to be liquefied easily.

The District may invest in United States Treasury-bills, notes, bonds, government agency and instrumental obligations, repurchase agreements collateralized by government securities, time certificates of deposit, bankers' acceptances issued by domestic commercial banks, and commercial paper issued by domestic corporations.

Interest income earned is allocated to contributing funds based on each funds' proportionate share of funds invested. In addition, see Note II, Cash and Investments.

F. Restricted Cash

Restricted cash represents amounts whose use is limited by legal requirements, and consists of amounts escrowed for future general obligation bond principal and interest payments in conjunction with the Missouri School District Direct Deposit Program as discussed in Note II and Note IV.

G. Fund Balance Reserves

The District reserves those portions of fund balance legally segregated for a specific future use or which do not represent available expendable resources and therefore are not available for appropriation or expenditure. Unreserved fund balance indicates that portion of fund balance that is available for appropriation in future periods.

H. Net Position

Net position represents the difference between assets and liabilities. Net position is reported as restricted when there are limitations imposed on its use, either through the enabling legislation adopted by the District or through external restrictions imposed by creditors, grantors or laws or regulations of other governments. All other net position is reported as unrestricted. The District applies restricted resources first when an expense is incurred for purposes for which both restricted and unrestricted net position is available.

I. SUMMARY OF SIGNIFICANT ACCOUNTING POLICIES (concluded)

I. <u>Interfund Activity</u>

Interfund transfers are reported as other financing sources/uses in governmental funds. Repayments from funds responsible for particular expenditures/expenses to the funds that initially paid for them are not presented on the financial statements.

J. Extraordinary and Special Items

Extraordinary items are transactions or events that are both unusual in nature and infrequent in occurrence. Special items are transactions or events that are within the control of the Board of Education and that are either unusual in nature or infrequent in occurrence.

K. Inventories

The District does not maintain inventory cost records. Inventory is deemed to be immaterial and accounted for using the purchase method in which supplies are charged to expenditures when purchased.

L. <u>Compensated Absences</u>

Vacation time, personal sick days and sick leave are considered expenditures in the year paid. Amounts that are unpaid and which are vested in the employee are paid at termination. Total vested and unpaid vacation and sick pay at June 30, 2018, amounted to approximately \$2,770,000.

M. Teachers' Salaries

The salary payment schedule of the District for the 2017-18 school year requires the payment of salaries over a twenty-four pay period cycle. Consequently, the July and August 2018 payroll checks are included in the accompanying financial statements as an expenditure paid in the month of June. This practice has been consistently followed in previous years.

II. CASH AND CASH EQUIVALENTS

The District maintains a cash and temporary investment pool that is available for use by all funds except the Debt Service Fund (State law requires that all deposits of the Debt Service Funds be kept separate and apart from all other funds of the District). Each fund type's portion of this pool is displayed on the combined balance sheet arising from cash transactions as "Cash and Investments" under each fund's caption.

Deposits - Missouri statutes require that all deposits with financial institutions be collateralized in an amount at least equal to uninsured deposits. At June 30, 2018, the carrying amount of the District's deposits was \$121,220,063.97, and the bank balance was \$129,894,930.59. Of the bank balance, \$250,000.00 was covered by collateral held at the Federal Reserve Bank of St. Louis, and the District's safekeeping bank agent, in the District's name, \$6,937,603.75 was secured through the MOHEFA program, \$15,654,344.86 through the MOSIP program, and \$107,052,981.98 was secured by pledged securities.

II. CASH AND CASH EQUIVALENTS (concluded)

The deposits held at June 30, 2018, and reported at fair market value are as follows:

ТҮРЕ	MATURITIES	<u> </u>	FAIR MARKET VALUE
CASH AND CASH EQUIVALENTS:			
Demand Deposits	N/A	\$	98,628,115.36
Missouri Security Investment Program	N/A		15,654,344.86
Missouri Direct Deposit Program	N/A		6,937,603.75
TOTAL CASH AND CASH EQUIVALENTS		\$	121,220,063.97

A. <u>Custodial Credit Risk – Deposits</u>

For a deposit, custodial credit risk is the risk that in the event of a bank failure, the government's deposits may not be returned to it. The District's investment policy does not include custodial credit risk requirements. The District's deposits were not exposed to custodial credit risk for the year ended June 30, 2018.

<u>Custodial Credit Risk – Investments</u>

Investment securities are exposed to custodial credit risk if the securities are uninsured, are not registered in the name of the government, and are held by the party who sold the security to the District or its agent but not in the government's name. The District does not have a policy for custodial credit risk relating to investments. All investments, evidenced by individual securities, are registered in the name of the District or of a type not exposed to custodial credit risk.

B. Summary of Carrying Values

The carrying values of deposits shown above are included in the financial statements at June 30, 2018, as follows:

Included in the following fund financial statement captions:

BALANCE SHEET - CASH, CASH EQUIVALENTS, AND INVESTMENT BALANCES

General Fund	\$	59,376,200.72
Special Revenue Fund		2,366,836.77
Debt Service Fund		38,214,219.65
Capital Projects Fund	_	21,262,806.83
TOTAL CASH AND INVESTMENTS	\$	121,220,063.97

III. TAXES

Property taxes attach as an enforceable lien on property as of January 1. Taxes are levied on November 1 and are payable by December 31. All unpaid taxes become delinquent January 1 of the following year. The county collects the property taxes and remits them to the District on a monthly basis.

The District also receives sales tax collected by the State and remitted based on a prior year weighted average attendance. Districts are required to reduce the property tax levy by one-half the amount of sales tax estimated to be received in the subsequent calendar year, unless the District receives a Proposition C waiver.

The assessed valuation of the tangible taxable property (including state assessed railroad and utilities) for the calendar year 2017, for purposes of local taxation, was:

Real Estate:	
Residential	\$ 1,301,978,492
Agricultural	5,437,198
Commercial	304,057,203
Personal Property:	 334,798,333
TOTAL	\$ 1,946,271,226

The tax levy per \$100 of the assessed valuation of tangible taxable property for the fiscal year 2017-18, for purposes of local taxation, was:

	_	UNADJUSTED	_	ADJUSTED
General Fund	\$	2.3022	\$	2.3022
Special Revenue Fund		1.1000		1.1000
Debt Service Fund		0.9304		0.9304
Capital Projects Fund	_	0.6475	_	0.6475
TOTAL	\$	4.9801	\$	4.9801

The receipts of current and delinquent property taxes during the fiscal year ended June 30, 2018, aggregated approximately 100.09% of the current assessment computed on the basis of the levy as shown above.

IV. CHANGES IN LONG-TERM DEBT

The following is a summary of changes in long-term debt for the year ended June 30, 2018:

	GENERAL OBLIGATION BONDS	LEASEHOLD REVENUE BONDS		EQUIPMENT LEASE PURCHASE
Long-Term Debt July 1, 2017	\$ 158,585,445	\$ 106,825,000	\$	-
Add-Issued	11,075,000	-		6,000,000
Less-Payments	(11,250,000)	 (5,110,000)	_	
Long-Term Debt - June 30, 2018	\$ 158,410,445	\$ 101,715,000	\$	6,000,000

IV. CHANGES IN LONG-TERM DEBT (continued)

Bonds payable at June 30, 2018, consist of: \$30,623,677 General Obligation Improvement and Refunding Bonds series 2009A due in varying installments through 2029, interest rate at 2.25% to 4.00% paid semi-annually. A portion of this issuance was refunded by the Series 2016.	\$	10,089,052
\$14,250,000 Taxable General Obligation Bonds Series 2009B due in one payment of \$14,250,000 on March 1, 2029; interest at 6.10% paid semi-annually.		14,250,000
\$9,185,000 General Obligation Qualified School Construction Bonds series 2009C due in varying installments through 2024; interest at 0.80% paid semi-annually.		9,185,000
\$7,950,000 General Obligation Refunding Bonds Series 2011 due in varying installments through 2022; interest at 2.00% to 4.308% paid semi-annually.		6,825,000
\$42,535,000 General Obligation Refunding Bonds Series 2011A due in varying installments through 2024; interest rate at 2.00% to 4.00% paid semi-annually.		32,560,000
\$43,755,000 General Obligation Refunding Bonds Series 2013 due in varying installments through 2025; interest at 1.00% to 4.00% paid semi-annually.		36,410,000
\$20,655,000 General Obligation Refunding Bonds Series 2014 due in varying installments through 2020; interest at 1.75% to 4.00% paid semi-annually.		8,680,000
\$8,465,000 General Obligation Refunding Bonds Series 2015 due in one payment of $$8,465,000$ on March 1, 2028; interest rate 4.00% to 5.00% paid semi-annually.		8,465,000
\$20,871,393 General Obligation Refunding Bonds Series 2016 due in varying installments through March 1, 2029; interest is variable and paid at the same time as the principal payments.		20,871,393
\$11,075,000 General Obligation Refunding Bonds Series 2017 due in varying installments through March 1, 2029; interest is 4.00% and paid semi-annually.	_	11,075,000
TOTAL GENERAL OBLIGATION BONDS	\$_	158,410,445
Equipment lease purchase agreements payable at June 30, 2018, consist of:		
\$6,000,000 Equipment Lease Purchase Agreement due in varying installments through 2028, interest rate at 2.99% paid semi-annually.	\$_	6,000,000
TOTAL EQUIPMENT LEASE PURCHASES	\$_	6,000,000

IV. CHANGES IN LONG-TERM DEBT (continued)

Lease Revenue Bonds payable at June 30, 2018, consist of:

\$30,765,000 Original Principal of Wentzville R-IV School District Lease Participation Certificates Series 2011- due in varying annual installments ranging from \$375,000 to \$3,125,000 through April 1, 2031.

\$32,050,000 Original Principal of Wentzville R-IV School District Lease Participation Certificates Series 2012- due in varying annual installments ranging from \$1,050,000 to \$2,180,000 through April 1, 2031.

\$30,000,000 Original Principal of Wentzville R-IV School District Lease Participation Certificates Series 2015- due in varying annual installments ranging from \$830,000 to \$2,105,000 through April 1, 2035.

\$54,005,000 Original Principal of Wentzville R-IV School District Lease Participation Refunding and Improvement Certificates Series 2016- due in varying annual installments ranging from \$1,690,000 to \$4,070,000 through April 1, 2035.

23,930,000

27,060,000

50,725,000

\$

TOTAL______\$___101,715,000

The bond payments are made from the Debt Service fund. The leasehold revenue bond payments are made out of the Wentzville R-IV School District Capital Projects Fund.

The annual requirements to amortize general obligation bond debt outstanding as of June 30, 2018, including interest payments are as follows:

FISCAL YEAR ENDING							
JUNE 30,	PF	RINCIPAL	IN	INTEREST		TOTAL	
2019	\$	10,700,573	\$	6,226,557	\$	16,927,130	
2020		12,145,336		5,023,544		17,168,880	
2021		12,207,776		5,560,154		17,767,930	
2022		15,700,000		3,920,840		19,620,840	
2023		16,730,000		3,341,468		20,071,467	
2024-2028		62,863,213		30,285,454		93,148,667	
2029-2030		28,063,547		4,258,328		32,321,875	
TOTALS	\$	158,410,445	\$	58,616,345	\$	217,026,790	

Article VI, Section 26(b), Constitution of Missouri, limits the outstanding amount of authorized general obligation bonds of a district to 15% of the assessed valuation of the district (including state-assessed railroad and utilities). The District did not exceed the legal debt margin at June 30, 2018.

IV. CHANGES IN LONG-TERM DEBT (concluded)

The annual requirements to amortize equipment lease purchase debt outstanding as of June 30, 2018, including interest payments are as follows:

FISCAL YEAR ENDING JUNE 30,	PRINCIPAL	INTEREST	TOTAL
2019	\$ 562,000	\$ 136,045	\$ 698,045
2020	536,000	162,596	698,596
2021	552,000	146,570	698,570
2022	568,000	130,065	698,065
2023	585,000	113,082	698,082
2024-2028	3,197,000	292,452	3,489,452
TOTALS	\$ 6,000,000	\$ 980,810	\$ 6,980,810

The annual requirements to amortize leasehold revenue bond debt outstanding as of June 30, 2018, including interest payments are as follows:

FISCAL YEAR ENDING JUNE 30,	PRINCIPAL	INTEREST	TOTAL
2019	\$ 5,275,000	\$ 3,579,856	\$ 8,854,856
2020	5,460,000	3,095,626	8,555,626
2021	5,660,000	2,609,614	8,269,614
2022	5,885,000	2,995,551	8,880,551
2023	6,125,000	2,759,989	8,884,989
2024-2028	34,250,000	10,127,395	44,377,395
2029-2033	30,940,000	4,276,915	35,216,915
2034-2035	8,120,000	417,463	8,537,463
TOTALS	\$ 101,715,000	\$ 29,862,409	\$ 131,577,409

V. LEASES

CAPITAL LEASES

The District entered into a capital lease with Mercedes-Benz Financial Services, U.S.A. on August 1, 2011, for the purchase of 21 School Buses. The lease payments are \$257,097.00 paid annually with a 3.28% interest rate.

The District entered into a capital lease with Mercedes-Benz Financial Services, U.S.A. on August 1, 2012, for the purchase of 16 School Buses. The lease payments are \$199,425.82 paid annually with a 2.09% interest rate.

V. LEASES (concluded)

The District entered into a capital lease with Sovereign Financial on August 2, 2013, for the purchase of 19 School Buses. The lease payments are \$241,343.00 paid annually with a 1.79% interest rate.

The District entered into a capital lease with Santander Bank on June 25, 2015, for the purchase of 25 School Buses. The lease payments are \$295,137.00 paid annually with a 2.30% interest rate.

The District entered into a capital lease with Mercedes-Benz Financial on April 18, 2017, for the purchase of 24 Thomas School Buses. These were delivered for the beginning of the 2018-19 year. The lease payments are \$315,741.60 paid annually with a 2.17% interest rate.

The following is a summary of capital lease future payments for the year ended June 30, 2018:

FISCAL YEAR ENDING JUNE 30,	PRINCIPAL	INTEREST	TOTAL
2019	\$ 975,333	\$ 76,315	\$ 1,051,648
2020	796,380	55,841	852,221
2021	571,778	39,101	610,879
2022	584,530	26,348	610,878
2023	302,473	13,269	315,742
2024	309,036	6,705	315,741
TOTALS	\$ 3,539,530	\$ 217,579	\$ 3,757,109

OPERATING LEASES

The District entered into an operating lease with Copying Concepts on June 26, 2016, for copy machines. The payments are \$457 paid monthly for a term of 37 months. This lease ended during the year ended June 30, 2018.

VI. RETIREMENT PLAN

Summary of Significant Accounting Policies

Financial reporting information pertaining to the District's participation in the Public School Retirement System of Missouri and the Public Education Employee Retirement System of Missouri (PSRS and PEERS, also referred to as the Systems) is prepared in accordance with Governmental Accounting Standards Board (GASB) Statement No. 68, Accounting and Financial Reporting for Pensions, as amended by GASB Statements No. 71, Pension Transition for Contributions Made Subsequent to the Measurement Date.

The fiduciary net position, as well as additions to and deductions from fiduciary net position, of PSRS and PEERS have been determined on the same basis as they are reported by the Systems. The financial statements were prepared using the accrual basis of accounting. Member and employer contributions are recognized when due, pursuant to formal commitments and statutory requirements. Benefits and refunds of employee contributions are recognized when due and payable in accordance with the statutes

VI. RETIREMENT PLAN (continued)

Summary of Significant Accounting Policies (concluded)

governing the Systems. Expenses are recognized when the liability is incurred, regardless of when payment is made. Investments are reported at fair value on a trade date basis. The fiduciary net position is reflected in the measurement of the District's net pension liability, deferred outflows and inflows of resources related to pensions, and pension expense. A Comprehensive Annual Financial Report ("CAFR") can be obtained at www.psrs-peers.org.

General Information about the Pension Plan - PSRS

Plan Description. PSRS is a mandatory cost-sharing multiple employer retirement system for all full-time certificated employees and certain part-time certificated employees of all public school districts in Missouri (except the school districts of St. Louis and Kansas City) and all public community colleges. PSRS also includes certificated employees of PSRS, Missouri State Teachers' Association, Missouri State High School Activities Association, and certain employees of the state of Missouri who elected to remain covered by PSRS under legislation enacted in 1986, 1987 and 1989. The majority of PSRS members are exempt from Social Security contributions. In some instances, positions may be determined not to be exempt from Social Security contributions. Any PSRS member who is required to contribute to Social Security comes under the requirements of Section 169.070 (9) RSMo, known as the "2/3's statute." PSRS members required to contribute to Social Security are required to contribute two-thirds of the approved PSRS contribution rate and their employer is required to match the contribution. The members' benefits are further calculated at two-thirds the normal benefit amount.

Benefits Provided. PSRS is a defined benefit plan providing retirement, disability, and death/survivor benefits. Members are vested for service retirement benefits after accruing five years of service. Individuals who (a) are at least age 60 and have a minimum of 5 years of service, (b) have 30 years of service, or (c) qualify for benefits under the "Rule of 80" (service and age total at least 80) are entitled to a monthly benefit for life, which is calculated using a 2.5% benefit factor. Beginning July 1, 2001, and ending July 1, 2014, a 2.55% benefit factor is used to calculate benefits for members who have 31 or more years of service. Actuarially age-reduced benefits are available for members with five to 24.9 years of service at age 55. Members who are younger than age 55 and who do not qualify under the "Rule of 80" but have between 25 and 29.9 years of service may retire with a lesser benefit factor. Members that are three years beyond normal retirement can elect to have their lifetime monthly benefits actuarially reduced in exchange for the right to also receive a one-time partial lump sum (PLSO) payment at retirement equal to 12, 24, or 36 times the Single Life benefit amount.

A Summary Plan Description detailing the provisions of the plan can be found on PSRS' website at www.psrs-peers.org.

Cost-of-Living Adjustments ("COLA"). The PSRS Board has established a policy of providing a 0.00% COLA for years in which the CPI increases between 0.00% and 2.00%, a 2.00% COLA for years in which CPI increases between 2.00% and 5.00%, and a COLA of 5.00% if the CPI increase is greater that 5.00%. If the CPI decreases, no COLA is provided. For any member retiring on or after July 1, 2001, such adjustments commence on the second January after commencement of benefits and occur annually thereafter. The total of such increases may not exceed 80% of the original benefit for any member.

VI. RETIREMENT PLAN (continued)

General Information about the Pension Plan - PSRS (concluded)

Contributions. PSRS members were required to contribute 14.5% of their annual covered salary during fiscal years 2016, 2017 and 2018. Employers were required to match the contributions made by employees. The contribution rate is set each year by the PSRS Board of Trustees upon the recommendation of the independent actuary within the contribution restrictions set in Section 169.030 RSMo. The annual statutory increase in the total contribution rate may not exceed 1% of pay. Contributions for employees of the State of Missouri were made by the state in accordance with the actuarially determined contribution rate needed to fund current costs and prior service costs of state employees as authorized in Section 104.342.8 RSMo.

The District's contributions to PSRS were \$12,752,179 for the year ended June 30, 2018.

General Information about the Pension Plan - PEERS

Plan Description. PEERS is a mandatory cost-sharing multiple employer retirement system for all public school district employees (except the school districts of St. Louis and Kansas City), employees of the Missouri Association of School Administrators, and community college employees (except the Community College of St. Louis). Employees of covered districts who work 20 or more hours per week on a regular basis and who are not contributing members of the Public School Retirement System of Missouri (PSRS) must contribute to PEERS. Employees of PSRS who do not hold Missouri educator certificates also contribute to PEERS. PEERS was established as a trust fund by an Act of the Missouri General Assembly effective October 13, 1965. Statutes governing the System are found in Sections 169.600 - 169.715 and Sections 169.560-169.595 RSMo. The statutes place responsibility for the operation of PEERS on the Board of Trustees of the Public School Retirement System of Missouri.

Benefits Provided. PEERS is a defined benefit plan providing service retirement and disability benefits to its members. Members are vested for service retirement benefits after accruing five years of service. Individuals who (a) are at least age 60 and have a minimum of five years of service, (b) have 30 years of service, or (c) qualify for benefits under the "Rule of 80" (service and age total at least 80) are entitled to a monthly benefit for life, which is calculated using a 1.61% benefit factor. Members qualifying for "Rule of 80" or "30-and-out" are entitled to an additional temporary .8% benefit multiplier until reaching minimum Social Security age (currently age 62). Actuarially age-reduced retirement benefits are available with five years of service at age 55. Members who are younger than age 55 and who do not qualify under the "Rule of 80" but have between 25 and 29.9 years of service may retire with a lesser benefit factor. Members that are three years beyond normal retirement can elect to have their lifetime monthly benefits actuarially reduced in exchange for the right to also receive a one- time partial lump sum (PLSO) payment at retirement equal to 12, 24, or 36 times the Single Life benefit amount. A Summary Plan Description detailing the provisions of the plan can be found on PSRS' website at www.psrs-peers.org.

COLA for years in which the CPI increases between 0.00% and 2.00%, a 2.00% COLA for years in which CPI increases between 2.00% and 5.00%, and a COLA of 5.00% if the CPI increase is greater that 5.00%. If the CPI decreases, no COLA is provided. For any member retiring on or after July 1, 2001, such adjustments commence on the second January after commencement of benefits and occur annually thereafter. The total of such increases may not exceed 80% of the original benefit for any member.

VI. RETIREMENT PLAN (continued)

General Information about the Pension Plan – PEERS (concluded)

Contributions. PEERS members were required to contribute 6.86% of their annual covered salary during fiscal years 2016, 2017 and 2018. Employers were required to match the contributions made by employees. The contribution rate is set each year by the PSRS Board of Trustees upon the recommendation of the independent actuary within the contribution restrictions set in Section 169.030 RSMo. The annual statutory increase in the total contribution rate may not exceed 0.5% of pay.

The District's contributions to PEERS were \$2,267,949 for the year ended June 30, 2018.

Pension Liabilities and Pension Expense - PSRS

At June 30, 2018, the District has a liability of \$124,982,937 for its proportionate share of the net pension liability. The net pension liability for the plan in total was measured as of June 30, 2017, and determined by an actuarial valuation as of that date. The District's proportionate share of the total net pension liability was based on the ratio of its actual contributions of \$11,839,686 paid to PSRS for the year ended June 30, 2017, relative to the actual contributions of \$684,085,861 from all participating employers. At June 30, 2017, the District's proportionate share was 1.7307%.

Pension Liabilities and Pension Expense - PEERS

At June 30, 2018, the District has a liability of \$14,318,299 for its proportionate share of the net pension liability. The net pension liability for the plan in total was measured as of June 30, 2017, and determined by an actuarial valuation as of that date. The District's proportionate share of the total net pension liability was based on the ratio of its actual contributions of \$2,068,919 paid to PEERS for the year ended June 30, 2017, relative to the actual contributions of \$110,244,418 from all participating employers. At June 30, 2017, the District's proportionate share was 1.8767%.

Actuarial Assumptions – PSRS and PEERS

Actuarial valuations of PSRS involves estimates of the reported amount and assumptions about probability of occurrence of events far into the future. Examples include assumptions about future employment, mortality and future salary increases. Amounts determined regarding the net pension liability are subject to continual revision as actual results are compared with past expectations and new estimates are made about the future. The Board of Trustees adopts actuarial assumptions, each of which individually represents a reasonable long-term estimate of anticipated experience for the Systems, derived from experience studies conducted every fifth year. The most recent comprehensive studies were completed in June 2017. All economic and demographic assumptions were reviewed and updated, where appropriate, based on the results of the study and effective with the June 30, 2017, valuation. Significant actuarial assumption and method changes are detailed below. For additional information please refer to the Systems' CAFR. The next experience studies are scheduled for 2021.

VI. RETIREMENT PLAN (continued)

Actuarial Assumptions - PSRS and PEERS (continued)

Significant actuarial assumptions and other inputs used to measure the total pension liability:

_	Measurement Date	June 30, 2017
_	Micasurcincin Date	June 30, 2017

- Valuation Date June 30, 2017

- Expected Return on Investments 7.75%, net of investment expenses and including 2.25% inflation

- Inflation 2.25%

- Total Payroll Growth - PSRS 2.75% per annum, consisting of 2.25% inflation, 0.25% real wage

growth due to the inclusion of active health care costs in pensionable

earnings, and 0.25% of real wage growth due to productivity.

- Total Payroll Growth - PEERS 3.25% per annum, consisting of 2.25% inflation, 0.50% real wage

growth due to the inclusion of active health care costs in pensionable

earnings, and 0.50% of real wage growth due to productivity.

- Future Salary Increases - PSRS 3.00% - 9.50%, depending on service and including 2.25% inflation,

0.25% real wage growth due to the inclusion of active health care costs in pensionable earnings, and 0.25% of real wage growth due to

productivity.

- Future Salary Increases - PEERS 4.00% - 11.00%, depending on service and including 2.25% inflation,

0.50% real wage growth due to the inclusion of active health care costs in pensionable earnings, and 0.50% of real wage growth due to

productivity.

 $\hbox{-} \quad Cost-of-Living \; Increases-Both \qquad \quad The \;\; long-term \;\; cost-of-living \;\; adjustment \;\; (COLA) \;\; assumed \;\; in \;\; the$

valuation is 1.20% to 1.65% over nine years beginning January 1, 2019. The COLA reflected for January 1, 2018, is 1.63%, in accordance with the actual COLA approved by the Board. This COLA assumption reflects an assumption that general inflation will increase from 1.80% to a normative inflation assumption of 2.25% over nine

years.

It is also based on the current policy of the Board to grant a COLA on

each January 1 as follows:

- If the June to June change in the CPI-U is less than 2% for consecutive one year periods, a cost-of-living increase of 2% will be granted when the cumulative increase is equal to or greater than 2%, at which point the cumulative increase in the CPI-U will be reset to zero.

VI. RETIREMENT PLAN (continued)

Actuarial Assumptions – PSRS and PEERS (concluded)

- Cost-of-Living Increases – Both

For the following year, the starting CPI-U will be based on the June value immediately preceding the January 1 at which the 2% cost-of-living increase is granted.

- If the June to June change in the CPI-U is greater than or equal to 2%, but less than 5%, a cost-of-living increase of 2% will be granted.
- If the June to June change in the CPI-U is greater than or equal to 5%, a cost-of-living increase of 5% will be granted.
- If the CPI decreases, no COLA is provided.

The COLA applies to service retirements and beneficiary annuities. The COLA does not apply to the benefits for in-service death payable to spouses (where the spouse is over age 60), and does not apply to the spouse with children pre-retirement death benefit, the dependent children pre-retirement death benefit, or the dependent parent death benefit. The total lifetime COLA cannot exceed 80% of the original benefit. PSRS members receive a COLA on the second January after retirement, while PEERS members receive a COLA on the fourth January after retirement.

- Mortality Assumption

Actives - PSRS: RP 2006 White Collar Employee Mortality Table, multiplied by an

adjustment factor of 0.75 at all ages for both males and females, with static projection using the 2014 SSA Improvement Scale to 2028.

Actives - PEERS: RP 2006 Total Dataset Employee Mortality Table, multiplied by an

adjustment factor of 0.75 at all ages for both males and females, with

static projection using the 2014 SSA Improvement Scale to 2028.

Non-Disabled Retirees,

Beneficiaries and Survivors - PSRS: RP 2006 White Collar Mortality Tables with plan-specific experience

adjustments and static projection to 2028 using the 2014 SSA

Improvement Scale.

Non-Disabled Retirees.

Beneficiaries and Survivors - PEERS: RP 2006 Total Dataset Mortality Tables with plan-specific experience

adjustments and static projection to 2028 using the 2014 SSA

Improvement Scale.

Disabled Retirees - Both: RP 2006 Disabled Retiree Mortality Tables with static projection using

the 2014 SSA Improvement Scale.

VI. RETIREMENT PLAN (continued)

Changes in Actuarial Assumptions and Methods

The investment return and COLA assumptions were updated by the Retirement System Board as follows based on changes to the Retirement System Board's funding policy adopted at the November 3, 2017, meeting:

PSRS & PEERS:

The investment return assumption was lowered from 7.75% to 7.60% per year.

Fiduciary Net Position

PSRS issues a publicly available financial report that can be obtained at www.psrs-peers.org.

Expected Rate of Return

The long-term expected rate of return on investments was determined in accordance with Actuarial Standard Practice (ASOP) No. 27, Selection of Economic Assumptions for Measuring Pension Obligations. ASOP No. 27 provides guidance on the selection of an appropriate assumed rate of return. The long-term expected rate of return on the Systems' investments was determined using a building-block method in which best-estimate ranges of expected future real rates of returns (expected returns, net of investment expense and inflation) are developed for each major asset class. These ranges are combined to produce the long-term expected rate of return by weighting the expected future real rates of return by the target asset allocation percentage and by adding expected inflation. Best estimates of arithmetic real rates of return for each major asset class included in the Systems' target allocation as of June 30, 2017, is summarized below along with the long term geometric return. Geometric return (also referred to as the time weighted return) is considered standard practice within the investment management industry. Geometric returns represent the compounded rate of growth of a portfolio. The method eliminates the effects created by cash flows.

Asset Class	Target Asset Allocation	Long-term Expected Real Return Arithmetic Basis	Weighted Long-term Expected Real Return Arithmetic Basis
U.S. Public Equity	27.0%	5.16%	1.39%
Public Credit	7.0%	2.17%	0.15%
Hedged Assets	6.0%	4.42%	0.27%
Non-U.S. Public Equity	15.0%	6.01%	0.90%
U.S. Treasuries	16.0%	0.96%	0.15%
U.S. TIPS	4.0%	0.80%	0.03%
Private Credit	4.0%	5.60%	0.22%
Private Equity	12.0%	9.86%	1.18%
Private Real Estate	9.0%	3.56%	0.32%
Total	100.0%	<u> </u>	4.61%
Inflation			2.25%
Long-term arithmetical nominal return			6.86%
Effect of coverage matrix			0.74%
Long-term expected geometric return			7.60%

VI. RETIREMENT PLAN (continued)

Expected Rate of Return (concluded)

- Discount Rate

The discount rate used to measure the total pension liability was 7.60% as of June, 30, 2017, and is consistent with the long-term expected geometric return on plan investments. The actuarial assumed rate of return was 8.0% from 1980 through fiscal year 2016. The Board of Trustees adopted a new actuarial assumed rate of return of 7.75% effective with June 30, 2016, valuation based on the actuarial experience studies and asset-liability study conducted during the 2016 fiscal year. As previously discussed, the Board of Trustees further reduced the assumed rate of return to 7.6% effective with the June 30, 2017, valuation. The projection of cash flows used to determine the discount rate assumed that employer contributions would be made at the actuarially calculated rate computed in accordance with assumptions and methods stated in the funding policy adopted by the Board of Trustees, which requires payment of the normal cost and amortization of the unfunded actuarially accrued liability in level percent of employee payroll installments over 30 years utilizing a closed period, layered approach. Based on this assumption, the pension plan's fiduciary net position was projected to be available to make all projected future benefit payments of current plan members.

- Discount Rate Sensitivity

The sensitivity of the District's net pension liability to changes in the discount rate is presented below. The District's net pension liability calculated using the discount rate of 7.60% is presented as well as the net pension liability using a discount rate that is 1.0% lower (6.60%) or 1.0% higher (8.60%) than the current rate.

Discount Rate	1% Decrease (6.60%)	Current Rate (7.60%)	1% Increase (8.60%)
PSRS Proportionate share of th	e Net Pension		
Liability / (Asset)	\$221,975,625	\$124,982,937	\$44,345,968
PEERS Proportionate share of	the Net Pension		
Liability / (Asset)	\$26,376,088	\$14,318,299	\$4,204,335

Schedule of Proportionate Share of the Net Pension Liability and Related Ratios - PSRS

			Actual	Net Pension	Fiduciary
	Proportion of the	Proportionate Share	Covered	Liability (Asset)	Net Position as
Year	Net Pension	Of the Net Pension	Member	As a Percentage	A Percentage of
Ended	Liability (Asset)	Liability (Asset)	Payroll	Of Covered Payroll	Total Pension Liability
6/30/14	1.5383%	\$63,109,917	\$68,934,957	91.55%	89.34%
6/30/15	1.5946%	\$92,054,027	\$72,808,562	126.43%	85.78%
6/30/16	1.6495%	\$122,733,502	\$76,899,894	159.60%	82.18%
6/30/17	1.7307%	\$124,982,937	\$82,358,004	151.76%	83.77%

VI. RETIREMENT PLAN (concluded)

Schedule of Proportionate Share of the Net Pension Liability and Related Ratios - PEERS

			Actual	Net Pension	Fiduciary
	Proportion of the	Proportionate Share	Covered	Liability (Asset)	Net Position as
Year	Net Pension	Of the Net Pension	Member	As a Percentage	A Percentage of
Ended	Liability (Asset)	Liability (Asset)	Payroll	Of Covered Payroll	Total Pension Liability
6/30/14	1.6978%	\$6,199,787	\$24,757,495	25.04%	91.33%
6/30/15	1.7223%	\$9,109,351	\$25,825,342	35.27%	88.28%
6/30/16	1.7503%	\$14,043,274	\$27,029,341	51.96%	83.32%
6/30/17	1.8767%	\$14,318,299	\$30,159,099	47.48%	85.35%

Schedule of Employer Contributions - PSRS

					Actual	
	Statutorily	Actual	Contribu	ution	Covered	Contributions as a
Year	Required	Employer	Exces	ss/	Member	Percentage of
Ended	Contribution	Contributions	(Deficiency)		Payroll	Covered Payroll
6/30/13	\$9,249,587	\$ 9,249,587	\$	-	\$64,227,764	14.40%
6/30/14	9,906,415	9,906,415		-	68,934,957	14.37%
6/30/15	10,469,563	10,469,563		-	72,808,562	14.38%
6/30/16	11,049,586	11,049,586		-	76,899,894	14.37%
6/30/17	11,839,686	11,839,686		-	82,358,004	14.38%

Schedule of Employer Contributions - PEERS

			Actual			
	Statutorily	Actual	Contribution	Covered	Contributions as a	
Year	Required	Employer	Excess/	Member	Percentage of	
Ended	Contribution	Contributions	(Deficiency)	Payroll	Covered Payroll	
6/30/13	\$1,572,066	\$1,572,066	\$ -	\$22,916,450	6.86%	
6/30/14	1,698,359	1,698,359	-	24,757,495	6.86%	
6/30/15	1,771,618	1,771,618	-	25,825,342	6.86%	
6/30/16	1,854,212	1,854,212	-	27,029,341	6.86%	
6/30/17	2,068,919	2,068,919	-	30,159,099	6.86%	

VII. CONTINGENCIES

During the course of ordinary operations, the District is subjected to various lawsuits. The District's insurance carrier and attorneys are vigorously contesting all the claims. The District believes that all lawsuits outstanding at June 30, 2018, will have no material impact on the finances of the District.

Grant Audits – The District receives federal grants and state funding for specific purposes that are subject to review and audit. These reviews and audits could lead to requests for reimbursement or to withholding of future funding for expenditures disallowed under or other noncompliance with the terms of the grants and funding. The District is not aware of any noncompliance with Federal or State provisions that might require the District to provide reimbursement.

VII. CONTINGENCIES (concluded)

Participation in Public Entity Risk Pools – The District is exposed to various risks of loss due to torts; theft to, damage to, and destruction of assets; errors and omissions; injuries to employees; and natural disasters. The District was joined together with approximately 467 other Missouri public school districts and Missouri Junior Colleges to form the Missouri United School Insurance Council (MUSIC). MUSIC is a public entity risk pool currently operating as a common risk management and insurance program.

The District does not pay premiums to purchase insurance policies, but pays an assessment to be a member of the self-sustaining risk sharing group. Part of the assessment is used to purchase excess insurance for the group as a whole. The calendar year 2018 assessment was \$1,930,734.

The pooling agreement requires the pool to be self-sustaining. The District believes that it is not possible to estimate the range of contingent losses to be borne by the District.

VIII. OTHER POST-EMPLOYMENT BENEFITS

COBRA Benefits - Under the Consolidated Omnibus Budget Reconciliation Act (COBRA), the District provides healthcare benefits to eligible former employees and eligible dependents. Certain requirements are outlined by the federal government for this coverage. The premium is paid in full by the insured on or before the tenth (10th) day of the month for the actual month covered. This program is offered for a duration of 18 months after the termination date. There is no associated cost to the District under this program. For the year ended June 30, 2018, the District had 11 participants in this program with contributions totaling \$49,397.

In addition to the pension benefits described in Note VI, the District allows employees who retire from the District to participate in the District's health, dental and life insurance plans. Upon meeting the retirement requirements per PSRS and PEERS, the employees can elect to participate in the District's plans. The retirees must pay for 100% of their coverage for each plan in which they elect to participate. The premiums are based on a single blended rate used for both active employees and retirees. The difference between the amount the retiree is required to pay and the actual cost to the District is considered a post-employment benefit. The District has not established an irrevocable trust fund for the accumulation of resources for the future payment of benefits under the plan; benefits are paid on a pay-as-you-go basis. A standalone financial report is not available for the plan. During the year, approximately 294 retirees participated in the District's insurance plans and paid premiums totaling \$998,998.

IX. INTERFUND TRANSFERS

During 2018, transfers were made to the Capital Projects Fund from the General Fund. Transfers are made to the Capital Projects Fund to allocate more funds to capital projects.

	TR	TRANSFERS TO:		
	CAPITAL			
		PROJECTS		
TRANSFERS FROM:	FUND			
General (Incidental) Fund	\$	5,078,205.28		
	\$	5,078,205.28		

X. EMPLOYEE BENEFITS PLANS

The District offers its employees tax-sheltered annuity programs created in accordance with Internal Revenue Code Section 403(b). The plans, available to all District employees, permit them to defer a portion of their salary for investment purposes. The District also offers a Section 125 Cafeteria Plan to all employees. Under this plan, the deferred portion can be used to purchase health insurance plan benefits and for reimbursement of qualified dependent care costs and medical expenses.

XI. SUBSEQUENT EVENTS

In July of 2018, the District obtained a loan from the Missouri Department of Economic Development-Division of Energy for \$3,073,831. The loan is for 10 years with an interest rate of 2.75% and a 1% loan origination fee.

XII. TAX ABATEMENT

The District is involved, through St. Charles County, in a tax abatement agreement with local businesses under the Urban Redevelopment Corporations under Ch. 353 of the RSMos. Under this program, localities may grant property tax abatements of up to 50% of a business' property tax bill for the purpose of providing Urban Redevelopment Corporations real property tax abatements.


For the year ended June 30, 2018, the District abated property taxes totaling \$333,018 under this program, including the following tax abatement that made up for the entire abatement amount.

• A 50 percent property tax abatement to the Wentzville Bluffs for opening the corporation under the program described above. The abatement amounted to \$333,018.

The District is involved, through St. Charles County, in a tax abatement agreement with local businesses under a Tax Increment Finance District or (TIF). Missouri Revised Statute 99.845 gives municipalities the right to create TIFs for a defined area of land that is deemed blighted by the municipality. In short, after a TIF is established by ordinance, bonds are issued to cover the costs of demolition/environmental cleanup/utilities/roadways, and the assessed values of the parcels within the TIF are statutorily frozen by the Assessor's office, using the certified values for the year the ordinance was passed to form a base value for the TIF.

For the year ended June 30, 2018, the District abated property taxes totaling \$158,807 under this program, including the following tax abatements.

• A TIF property tax abatement to the M&B Sachs Bus Park under the program described above. The abatement amounted to \$158,807.



Wentzville R-IV School District Budgetary Comparison Schedule - Modified Cash Basis General Fund For the Year Ended June 30, 2018

	Budgeted Amounts			Over (Under)	
	Original	Final	Actual	Final Budget	
Revenues					
Local Sources	\$ 61,785,661.00	\$ 61,785,661.00	\$ 64,385,595.74	\$ 2,599,934.74	
County Sources	1,385,000.00	1,385,000.00	1,525,333.20	140,333.20	
State Sources	10,541,119.00	10,541,119.00	11,622,176.55	1,081,057.55	
Federal Sources	3,501,540.00	3,494,671.64	2,814,334.98	(680,336.66)	
TOTAL REVENUES	77,213,320.00	77,206,451.64	80,347,440.47	3,140,988.83	
Expenditures					
Current					
Instruction	22,055,000.00	21,675,108.09	20,707,158.40	(967,949.69)	
Attendance	1,316,255.00	1,316,255.00	1,576,250.02	259,995.02	
Guidance	371,811.00	370,879.67	338,411.51	(32,468.16)	
Health, Psych Speech & Audio	2,476,569.00	2,570,218.68	2,644,080.92	73,862.24	
Improvement of Instruction	1,000,728.00	1,224,589.34	908,823.78	(315,765.56)	
Professional Development	434,824.00	522,491.36	447,588.37	(74,902.99)	
Media Services	1,466,941.00	1,478,537.91	1,417,307.52	(61,230.39)	
Board of Education Services	1,189,500.00	1,189,500.00	962,821.21	(226,678.79)	
Executive Administration	343,377.00	356,127.00	391,185.36	35,058.36	
Building Level Administration	3,671,920.00	3,838,698.26	3,569,796.89	(268,901.37)	
Business Central Services	1,651,387.00	1,618,144.70	1,537,138.16	(81,006.54)	
Operation of Plant	17,246,434.00	16,625,530.62	15,519,879.35	(1,105,651.27)	
Security Services	286,591.00	291,596.00	285,793.85	(5,802.15)	
Pupil Transportation	9,291,529.00	9,285,634.00	9,066,842.78	(218,791.22)	
Food Service	6,237,990.00	6,300,590.00	6,017,140.85	(283,449.15)	
Central Office Support Services	3,033,515.00	3,033,446.20	2,727,491.56	(305,954.64)	
Other Supporting Services	3,033,313.00	5,055,110.20	2,727,191.30	(303,231.01)	
Community Services	2,240,008.00	2,257,131.53	1,565,837.47	(691,294.06)	
Capital Outlay	2,240,006.00	2,237,131.33	601,848.45	601,848.45	
•	-	-	001,040.43	001,848.43	
Debt Service:					
Principal	-	-	-	-	
Interest and Charges	74 214 270 00			(2.((0.001.01)	
TOTAL EXPENDITURES	74,314,379.00	73,954,478.36	70,285,396.45	(3,669,081.91)	
Revenues Collected Over (Under)					
Expenditures Paid	2,898,941.00	3,251,973.28	10,062,044.02	6,810,070.74	
Other Financing Sources (Uses):					
Transfers	_	(5,078,205.28)	(5,078,205.28)	_	
Sale of Bonds	_	(3,070,203.20)	(3,076,203.26)	_	
Net Insurance Recovery	_	_	5,920.00	5,920.00	
Sale of School Buses	-	-	3,920.00	3,920.00	
	-	-	4,847.27	4 847 27	
Sale of Other Property	-	-	4,047.27	4,847.27	
Refunding Bonds	-	-	-	-	
Tuition from other Districts	-	-	-	-	
Area Voc Fees from Other LEAS	-	-	-	<u>-</u>	
Contracted Educational Services	-	-	103,903.27	103,903.27	
Trans from other LEAS Non-Handi	-	-	29,870.20	29,870.20	
Trans from other LEAS for Handi	-	-	-	-	
Trans from other LEAS for ECSE Handi	-	-	-	-	
Total Other Financing					
Sources (Uses)		(5,078,205.28)	(4,933,664.54)	144,540.74	
NET CHANGE IN FUND BALANCES	2,898,941.00	(1,826,232.00)	5,128,379.48	6,954,611.48	
Fund Balance, July 1, 2017	50,226,794.40	50,226,794.40	50,226,794.40	-	
Fund Balance, June 30, 2018	\$ 53,125,735.40	\$ 48,400,562.40	\$ 55,355,173.88	\$ 6,954,611.48	

Wentzville R-IV School District Budgetary Comparison Schedule - Modified Cash Basis Special Revenue Fund For the Year Ended June 30, 2018

	Budgete	Budgeted Amounts		Over (Under)	
	Original	Final	Actual	Final Budget	
Revenues					
Local Sources	\$ 29,679,950.00	\$ 29,679,950.00	\$ 30,481,815.85	\$ 801,865.85	
County Sources	1,102,000.00	1,102,000.00	1,074,455.38	(27,544.62)	
State Sources	64,855,937.00	64,855,937.00	66,217,244.27	1,361,307.27	
Federal Sources	4,070,005.00	4,243,587.76	2,276,717.59	(1,966,870.17)	
TOTAL REVENUES	99,707,892.00	99,881,474.76	100,050,233.09	168,758.33	
Expenditures					
Current					
Instruction	85,973,408.00	86,715,311.94	87,635,957.80	920,645.86	
Attendance	-	-	-	-	
Guidance	5,552,914.00	5,552,914.00	5,231,300.35	(321,613.65)	
Health, Psych Speech & Audio	-	-	-	-	
Improvement of Instruction	2,844,462.00	2,404,693.00	1,724,306.01	(680,386.99)	
Professional Development	246,492.00	244,125.91	222,482.29	(21,643.62)	
Media Services	1,661,825.00	1,661,825.00	1,645,496.36	(16,328.64)	
Board of Education Services	-	-	-	-	
Executive Administration	418,715.00	418,715.00	412,996.68	(5,718.32)	
Building Level Administration	6,216,255.00	6,216,255.00	6,346,062.35	129,807.35	
Business Central Services	_	-	-	-	
Operation of Plant	-	-	-	-	
Security Services	_	_	_	_	
Pupil Transportation	_	_	_	_	
Food Service	_	_	_	_	
Central Office Support Services	487,277.00	487,277.00	479,852.78	(7,424.22)	
Other Supporting Services	-	-	-	-	
Community Services	111,683.00	109,023.00	104,934.23	(4,088.77)	
Capital Outlay	-		-	-	
Debt Service:					
Principal	_			_	
Interest and Charges	_	_	_	_	
TOTAL EXPENDITURES	103,513,031.00	103,810,139.85	103,803,388.85	(6,751.00)	
Revenues Collected Over (Under)					
Expenditures Paid	(3,805,139.00)	(3,928,665.09)	(3,753,155.76)	175,509.33	
Other Financing Sources (Uses):					
Transfers	-	-	-	-	
Sale of Bonds	-	-	-	-	
Net Insurance Recovery	-	-	-	-	
Sale of School Buses	-	-	-	-	
Sale of Other Property	-	-	-	-	
Refunding Bonds	-	-	-	-	
Tuition from other Districts	-	-	-	-	
Area Voc Fees from Other LEAS	-	-	-	-	
Contracted Educational Services	-	-	-	-	
Trans from other LEAS Non-Handi	-	-	-	-	
Trans from other LEAS for Handi	-	-	-	-	
Trans from other LEAS for ECSE Handi	-	-	-	-	
Total Other Financing					
Sources (Uses)		-		-	
NET CHANGE IN FUND BALANCES	(3,805,139.00)	(3,928,665.09)	(3,753,155.76)	175,509.33	
Fund Balance, July 1, 2017	6,119,992.53	6,119,992.53	6,119,992.53	-	
Fund Balance, June 30, 2018	\$ 2,314,853.53	\$ 2,191,327.44	\$ 2,366,836.77	\$ 175,509.33	

Wentzville R-IV School District Budgetary Comparison Schedule - Modified Cash Basis Debt Service Fund For the Year Ended June 30, 2018

	Budgeted A	Amounts		Over (Under)
	Original	Final	Actual	Final Budget
Revenues				
Local Sources	\$ 17,977,181.00	\$ 19,363,058.00	\$ 20,102,525.52	\$ 739,467.52
County Sources	401,000.00	401,000.00	427,641.40	26,641.40
State Sources	3,775,000.00	3,775,000.00	3,775,000.00	-
Federal Sources	280,000.00	280,000.00	141,622.56	(138,377.44)
TOTAL REVENUES	22,433,181.00	23,819,058.00	24,446,789.48	627,731.48
Expenditures				
Current				
Instruction	-	-	-	-
Attendance	_	_	_	_
Guidance	_	_	_	_
Health, Psych Speech & Audio	_	_	_	_
Improvement of Instruction	_	_	_	_
Professional Development	_	_	_	_
Media Services				
Board of Education Services	_	_	_	_
Executive Administration	-	-	-	-
	-	-	-	-
Building Level Administration	-	-	-	-
Business Central Services	-	-	-	-
Operation of Plant	-	-	-	-
Security Services	-	-	-	-
Pupil Transportation	-	-	-	-
Food Service	-	-	-	-
Central Office Support Services	-	-	-	-
Other Supporting Services	-	-	-	-
Community Services	-	-	-	-
Capital Outlay	-	-	-	-
Debt Service:				
Principal	11,250,000.00	11,250,000.00	11,250,000.00	-
Interest and Charges	4,827,742.50	6,309,666.50	5,130,819.80	(1,178,846.70)
TOTAL EXPENDITURES	16,077,742.50	17,559,666.50	16,380,819.80	(1,178,846.70)
Revenues Collected Over (Under)				
Expenditures Paid	6,355,438.50	6,259,391.50	8,065,969.68	1,806,578.18
Other Financing Sources (Uses):				
Transfers	-	-	-	_
Sale of Bonds	-	_	-	_
Net Insurance Recovery	-	_	-	_
Sale of School Buses	_	_	_	_
Sale of Other Property	_	_	_	_
Refunding Bonds	_	11,075,000.00	11,075,000.00	_
Tuition from other Districts	_	-	-	_
Area Voc Fees from Other LEAS	_		_	
Contracted Educational Services	_	_	_	-
	-	-	-	-
Trans from other LEAS Non-Handi Trans from other LEAS for Handi	-	-	-	-
	-	-	-	-
Trans from other LEAS for ECSE Handi	-	-	-	-
Total Other Financing Sources (Uses)		11,075,000.00	11,075,000.00	
NET CHANGE IN FUND BALANCES	6,355,438.50	17,334,391.50	19,140,969.68	1,806,578.18
Fund Balance, July 1, 2017	19,073,249.97	19,073,249.97	19,073,249.97	-
•				
Fund Balance, June 30, 2018	\$ 25,428,688.47	\$ 36,407,641.47	\$ 38,214,219.65	\$ 1,806,578.18

Wentzville R-IV School District Budgetary Comparison Schedule - Modified Cash Basis Capital Projects Fund For the Year Ended June 30, 2018

	Budgeted Amounts			Over (Under)	
	Original	Final	Actual	Final Budget	
Revenues					
Local Sources	\$ 12,567,969.00	\$ 12,567,969.00	\$ 19,387,668.00	\$ 6,819,699.00	
County Sources	308,000.00	308,000.00	266,153.58	(41,846.42)	
State Sources	700,500.00	704,485.00	689,114.89	(15,370.11)	
Federal Sources			4,722.00	4,722.00	
TOTAL REVENUES	13,576,469.00	13,580,454.00	20,347,658.47	6,767,204.47	
Expenditures					
Current					
Instruction	718,400.00	669,984.08	406,201.68	(263,782.40)	
Attendance	-	-	-	-	
Guidance	-	-	-	-	
Health, Psych Speech & Audio	4,500.00	4,500.00	-	(4,500.00)	
Improvement of Instruction	-	-	-	-	
Professional Development	-	-	-	-	
Media Services	-	-	-	-	
Board of Education Services	-	-	-	-	
Executive Administration	-	-	-	-	
Building Level Administration	-	1,700.00	1,665.89	(34.11)	
Business Central Services	10,000.00	7,000.00	10,377.00	3,377.00	
Operation of Plant	4,514,000.00	6,085,148.38	4,194,317.23	(1,890,831.15)	
Security Services	-	-	-	-	
Pupil Transportation	1,236,800.66	1,242,495.66	1,240,618.85	(1,876.81)	
Food Service	161,000.00	98,400.00	78,205.28	(20,194.72)	
Central Office Support Services	197,500.00	200,842.00	115,722.47	(85,119.53)	
Other Supporting Services	-	-	-	-	
Community Services	57,300.00	61,321.00	75,288.70	13,967.70	
Capital Outlay	12,993,668.00	12,222,868.00	13,523,459.27	1,300,591.27	
Debt Service:					
Principal	-	-	-	-	
Interest and Charges	3,801,970.02	3,802,070.02	3,808,828.63	6,758.61	
TOTAL EXPENDITURES	23,695,138.68	24,396,329.14	23,454,685.00	(941,644.14)	
Revenues Collected Over (Under)					
Expenditures Paid	(10,118,669.68)	(10,815,875.14)	(3,107,026.53)	7,708,848.61	
Other Financing Sources (Uses):					
Transfers	-	5,078,205.28	5,078,205.28	-	
Sale of Bonds	-	-	-	-	
Net Insurance Recovery	-	-	-	-	
Sale of School Buses	-	-	94,300.00	94,300.00	
Sale of Other Property	-	-	9,183.00	9,183.00	
Refunding Bonds	-	-	-	-	
Tuition from other Districts	-	-	-	-	
Area Voc Fees from Other LEAS	-	-	-	-	
Contracted Educational Services	-	-	-	-	
Trans from other LEAS Non-Handi	-	-	-	-	
Trans from other LEAS for Handi	-	-	-	-	
Trans from other LEAS for ECSE Handi	-	-	-	-	
Total Other Financing					
Sources (Uses)	-	5,078,205.28	5,181,688.28	103,483.00	
NET CHANGE IN FUND BALANCES	(10,118,669.68)	(5,737,669.86)	2,074,661.75	7,812,331.61	
Fund Balance, July 1, 2017	19,188,145.08	19,188,145.08	19,188,145.08	-	
Fund Balance, June 30, 2018	\$ 9,069,475.40	\$ 13,450,475.22	\$ 21,262,806.83	\$ 7,812,331.61	

Wentzville R-IV School District Budgetary Comparison Schedule - Modified Cash Basis All Governmental Funds For the Year Ended June 30, 2018

	Budgeted	Amounts		Over (Under)
	Original	Final	Actual	Final Budget
Revenues				
Local Sources	\$ 122,010,761.00	\$ 123,396,638.00	\$ 134,357,605.11	\$ 10,960,967.11
County Sources	3,196,000.00	3,196,000.00	3,293,583.56	97,583.56
State Sources	79,872,556.00	79,876,541.00	82,303,535.71	2,426,994.71
Federal Sources	7,851,545.00	8,018,259.40	5,237,397.13	(2,780,862.27)
TOTAL REVENUES	212,930,862.00	214,487,438.40	225,192,121.51	10,704,683.11
Expenditures				
Current				
Instruction	108,746,808.00	109,060,404.11	108,749,317.88	(311,086.23)
Attendance	1,316,255.00	1,316,255.00	1,576,250.02	259,995.02
Guidance	5,924,725.00	5,923,793.67	5,569,711.86	(354,081.81)
Health, Psych Speech & Audio	2,481,069.00	2,574,718.68	2,644,080.92	69,362.24
Improvement of Instruction	3,845,190.00	3,629,282.34	2,633,129.79	(996,152.55)
Professional Development	681,316.00	766,617.27	670,070.66	(96,546.61)
Media Services	3,128,766.00	3,140,362.91	3,062,803.88	(77,559.03)
Board of Education Services	1,189,500.00	1,189,500.00	962,821.21	(226,678.79)
Executive Administration	762,092.00	774,842.00	804,182.04	29,340.04
Building Level Administration	9,888,175.00	10,056,653.26	9,917,525.13	(139,128.13)
Business Central Services	1,661,387.00	1,625,144.70	1,547,515.16	(77,629.54)
Operation of Plant	21,760,434.00	22,710,679.00	19,714,196.58	(2,996,482.42)
Security Services	286,591.00	291,596.00	285,793.85	(5,802.15)
Pupil Transportation	10,528,329.66	10,528,129.66	10,307,461.63	(220,668.03)
Food Service			6,095,346.13	, , ,
	6,398,990.00 3,718,292.00	6,398,990.00		(303,643.87)
Central Office Support Services	3,/18,292.00	3,721,565.20	3,323,066.81	(398,498.39)
Other Support Services	2 400 001 00	- 405 455 50	1.746.060.40	-
Community Services	2,408,991.00	2,427,475.53	1,746,060.40	(681,415.13)
Capital Outlay	12,993,668.00	12,222,868.00	14,125,307.72	1,902,439.72
Debt Service:				
Principal	11,250,000.00	11,250,000.00	11,250,000.00	-
Interest and Charges	8,629,712.52	10,111,736.52	8,939,648.43	(1,172,088.09)
TOTAL EXPENDITURES	217,600,291.18	219,720,613.85	213,924,290.10	(5,796,323.75)
Revenues Collected Over (Under)				
Expenditures Paid	(4,669,429.18)	(5,233,175.45)	11,267,831.41	16,501,006.86
Other Financing Sources (Uses):				
Transfers	-	-	-	-
Sale of Bonds	-	-	-	-
Net Insurance Recovery	-	-	5,920.00	5,920.00
Sale of School Buses	-	-	94,300.00	(94,300.00)
Sale of Other Property	-	-	14,030.27	14,030.27
Refunding Bonds	-	11,075,000.00	11,075,000.00	-
Tuition from other Districts	-	-	-	_
Area Voc Fees from Other LEAS	-	-	-	_
Contracted Educational Services	-	_	103,903.27	103,903.27
Trans from other LEAS Non-Handi	_	_	29,870.20	29,870.20
Trans from other LEAS for Handi		_	27,070.20	-
Trans from other LEAS for ECSE Handi				_
Total Other Financing	-	-	-	-
Sources (Uses)		11,075,000.00	11,323,023.74	59,423.74
NET CHANGE IN FUND BALANCES	(4,669,429.18)	5,841,824.55	22,590,855.15	16,560,430.60
Fund Balance, July 1, 2017	94,608,181.98	94,608,181.98	94,608,181.98	-
Fund Balance, June 30, 2018	\$ 89,938,752.80	\$ 100,450,006.53	\$ 117,199,037.13	\$ 16,560,430.60

WENTZVILLE R-IV SCHOOL DISTRICT NOTES TO THE BUDGETARY COMPARISON SCHEDULES YEAR ENDED JUNE 30, 2018

I. BUDGETS AND BUDGETARY ACCOUNTING

The District follows these procedures in establishing the budgetary data reflected in the financial statements:

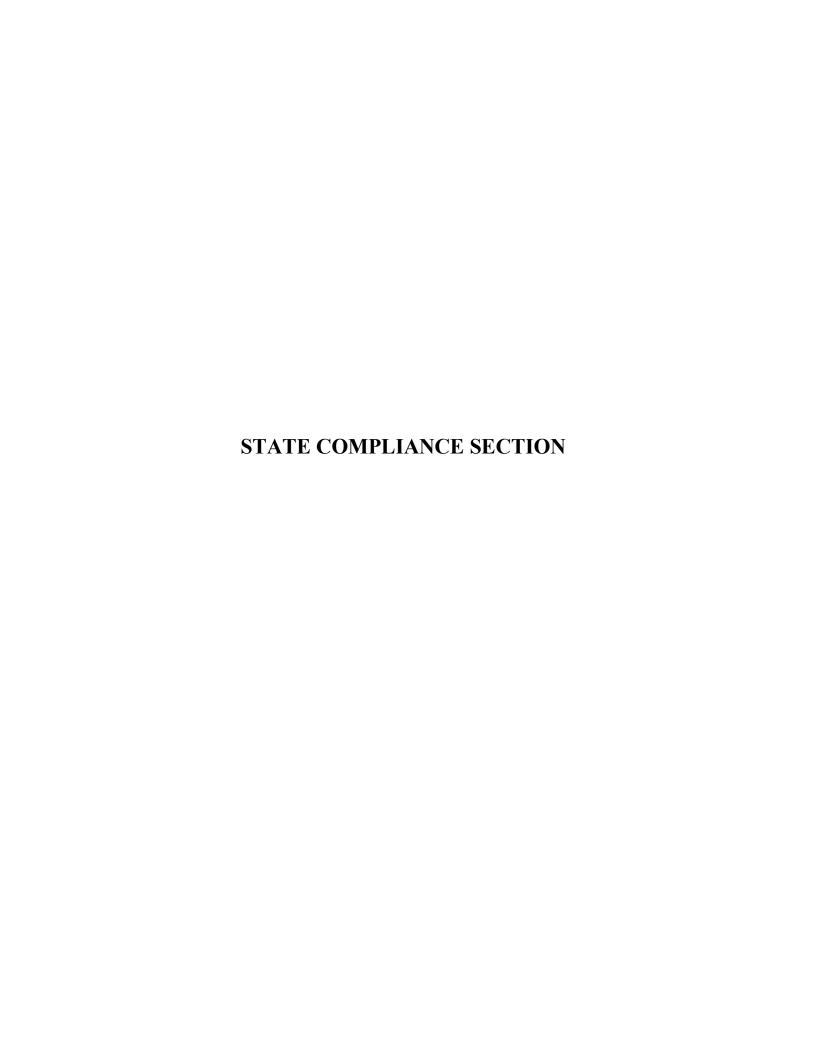
- A. In accordance with Chapter 67 RSMo, the District adopts a budget for each fund.
- B. Prior to June 30, the Superintendent, who serves as the budget officer, submits to the Board of Education a proposed budget for the fiscal year beginning July 1. The proposed budget includes estimated revenues and proposed expenditures for all District funds. Budgeted expenditures cannot exceed beginning available monies plus estimated revenues for the year.
- C. A public hearing is conducted to obtain taxpayer comments. Prior to its approval by the Board of Education, the budget document is available for public inspection.
- D. Prior to July 1, the budget is legally enacted by a vote of the Board of Education.
- E. Subsequent to its formal approval of the budget, the Board of Education has the authority to make necessary adjustments to the budget by formal vote of the Board. Adjustments made during the year are reflected in the budget information included in the financial statements.
 - Budgeted amounts are as originally adopted on June 15, 2017, and as finally amended by the Board of Education on June 14, 2018.
- F. Budgets are adopted on the cash basis of accounting for all Governmental Funds.

WENTZVILLE R-IV SCHOOL DISTRICT OTHER POST-EMPLOYMENT BENEFITS YEAR ENDED JUNE 30, 2018

OTHER POST-EMPLOYMENT BENEFITS

COBRA Benefits - Under the Consolidated Omnibus Budget Reconciliation Act (COBRA), the District provides healthcare benefits to eligible former employees and eligible dependents. Certain requirements are outlined by the federal government for this coverage. The premium is paid in full by the insured on or before the tenth (10th) day of the month for the actual month covered. This program is offered for a duration of 18 months after the termination date. There is no associated cost to the District under this program. For the year ended June 30, 2018, the District had 11 participants in this program with contributions totaling \$49,397.

In addition to the pension benefits described in Note VI, the District allows employees who retire from the District to participate in the District's health, dental and life insurance plans. Upon meeting the retirement requirements per PSRS and PEERS, the employees can elect to participate in the District's plans. The retirees must pay for 100% of their coverage for each plan in which they elect to participate. The premiums are based on a single blended rate used for both active employees and retirees. The difference between the amount the retiree is required to pay and the actual cost to the District is considered a post-employment benefit. The District has not established an irrevocable trust fund for the accumulation of resources for the future payment of benefits under the plan; benefits are paid on a pay-as-you-go basis. A stand alone financial report is not available for the plan. During the year, approximately 294 retirees participated in the District's insurance plans and paid premiums totaling \$998.998.





Daniel Jones & Associates

MEMBERS OF MISSOURI SOCIETY OF CPA'S AMERICAN INSTITUTE OF CPA'S

CERTIFIED PUBLIC ACCOUNTANTS

INDEPENDENT ACCOUNTANT'S REPORT ON MANAGEMENT'S ASSERTIONS ABOUT COMPLIANCE WITH SPECIFIED REQUIREMENTS OF MISSOURI STATE LAWS AND REGULATIONS

To the Members of the Board of Education Wentzville R-IV School District

Report on Compliance with State Requirements

We have examined management's assertions that the Wentzville R-IV School District ("District") complied with the requirements of Missouri laws and regulations regarding budgetary and disbursement procedures; accurate disclosure by the District's records of average daily attendance and average daily transportation of pupils, and other statutory requirements as listed in the Schedule of Selected Statistics for the year ended June 30, 2018.

Management's Responsibility

Management is responsible for the District's compliance with the aforementioned requirements.

Auditor's Responsibility

Our responsibility is to express an opinion on management's assertions about the District's compliance based on our examination. Our examination was made in accordance with the attestation standards established by the American Institute of Certified Public Accountants and, accordingly, includes examining, on a test basis, evidence about the District's compliance with those requirements and performing such other procedures as we considered necessary in the circumstances. We believe that our examination provides a reasonable basis for our opinion. Our opinion does not provide a legal determination on the District's compliance with specified requirements.

Opinion on Compliance with State Requirements

In our opinion, management's assertions that the Wentzville R-IV School District complied with the aforementioned requirements for the year ended June 30, 2018, are fairly stated, in all material respects.

This report is intended solely for the information and use of the Board of Education, District management, the Missouri Department of Elementary and Secondary Education and other audit agencies and is not intended to be and should not be used by anyone other than these specified parties.

Daniel Jones & Associates

DANIEL JONES & ASSOCIATES, P.C. CERTIFIED PUBLIC ACCOUNTANTS ARNOLD, MISSOURI

November 30, 2018

WENTZVILLE R-IV SCHOOL DISTRICT DISTRICT COUNTY NUMBER 096-110 SCHEDULE OF SELECTED STATISTICS YEAR ENDED JUNE 30, 2018

I. CALENDAR (Sections 160.041 and 171.031, RSMo)

A. Standard day length (SDL) – The total number of hours between the starting time of the first class and the dismissal time of the last class, minus the time allowed for lunch and one passing time, and minus Channel One time. Reported with 4 decimal places.

Kindergarten – Full Day	6.5000	SDL	Grades	1 - 5	6.5000	SDL
			Grades	6 - 8	6.5000	SDL
			Grades	9 - 12	6.5000	SDL

B. The number of actual calendar hours classes were in session and pupils were under the direction of teachers during this school year was as follows:

Kindergarten -	Full Day	1,123.00	Hours	Grades	1 - 5	1,123.00	Hours
				Grades	6	1,105.00	Hours
				Grades	7 - 8	1,104.50	Hours
				Grades	9 - 11	1,100.90	Hours
				Grades	12	1,053.10	Hours

C. The number of days classes were in session and pupils were under the direction of teachers during this school year was as follows:

Kindergarten – Full Day	175	Days	Grades	1 - 5	175	Days
			Grades	6 - 8	175	Days
			Grades	9 - 11	175	Days
			Grades	12	167	Days

II. AVERAGE DAILY ATTENDANCE (ADA)

REGULAR TERM	FULL-TIME & PART-TIME	REMEDIAL	TOTAL
Kindergarten – Full Day	1,137.8631	0.9981	1,138.8612
Grades 1-6	7,533.6086	6.1355	7,539.7441
Grades 7-8	2,353.1613	-	2,353.1613
Grades 9-12	4,235.0649	<u>-</u>	4,235.0649
SUBTOTAL REGULAR TERM	15,259.6979	7.1336	15,266.8315
SUMMER SCHOOL SUBT	_	187.0596	
TOTAL REGULAR TERM	HOOL ADA	15,453.8911	

WENTZVILLE R-IV SCHOOL DISTRICT DISTRICT COUNTY NUMBER 096-110 SCHEDULE OF SELECTED STATISTICS YEAR ENDED JUNE 30, 2018

III. SEPTEMBER MEMBERSHIP FULL TIME & PART TIME SEPTEMBER MEMBERSHIP FTE COUNT 16,209 IV. FREE AND REDUCED PRICED LUNCH FTE COUNT (SECTION 163.011(6), RSMO) FULL-TIME AND PART-TIME STATE FTE TOTAL 2,370 **FREE** 596 **REDUCED** 2,966 **TOTAL** V. **FINANCE** As required by Section 162.401, RSMo, a bond was purchased for A. the District's treasurer in the total amount of 100,000 The District's deposits were secured during the year as required by В. Sections 110.010 and 110.020, RSMo_____ TRUE C. The District maintained a separate bank account for the Debt Service Fund in accordance with Section 165.011, RSMo TRUE Salaries reported for educators in the October Core Data cycle are D. supported by payroll/contract records TRUE E. If a \$162.326 or 7% x SAT x WADA transfer was made in excess of adjusted expenditures, the Board approved a resolution to make the transfer, which identified the specific projects to be funded by the transfer and an expected expenditure date for the projects to be undertaken TRUE F. The District published a summary of the prior year's audit report within thirty days of the receipt of the audit pursuant to Section 165.121, RSMo.____ TRUE G. The District has a professional development committee plan adopted by the board with the professional development committee plan identifying the expenditure of seventy-five percent (75%) of one of the current year basic nercent (1%)formula apportionment..... TRUE H. The amount spent for approved professional development committee plan activities was:.... 670,070.66

WENTZVILLE R-IV SCHOOL DISTRICT DISTRICT COUNTY NUMBER 096-110 SCHEDULE OF SELECTED STATISTICS YEAR ENDED JUNE 30, 2018

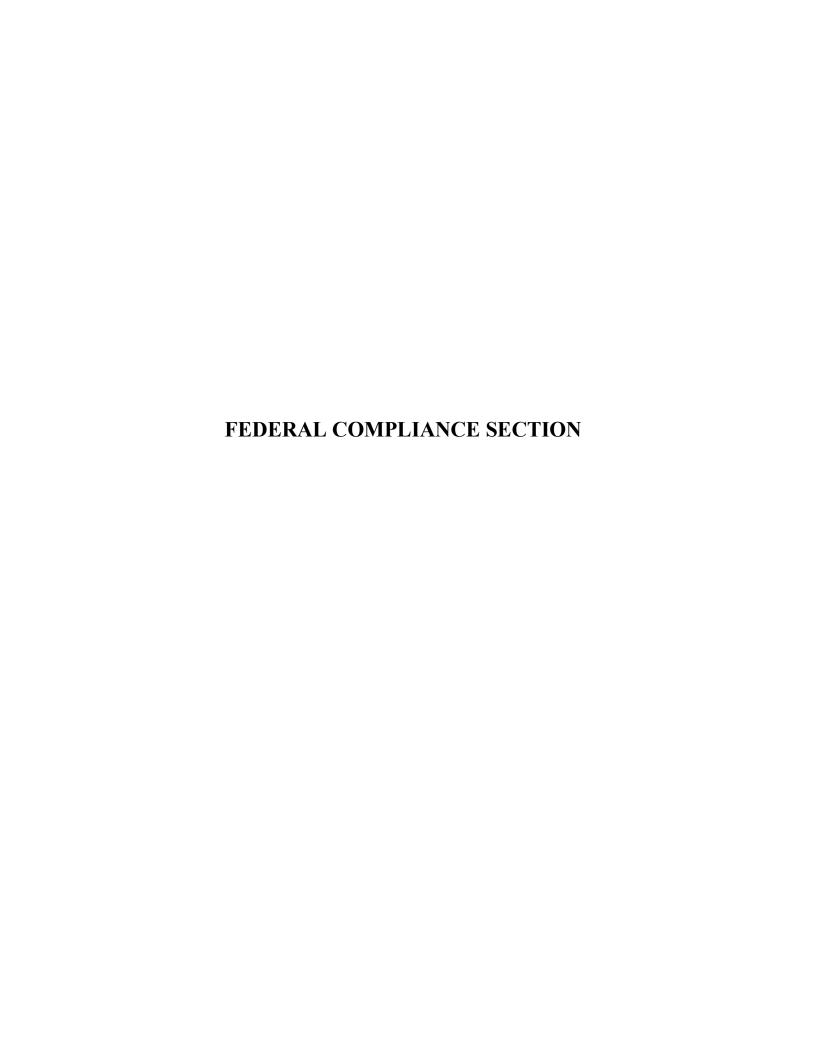
VI.	TRAN	SPORTATION (SECTION 163.161, RSMo)		
	A.	The school transportation allowable costs substantially conform to 5 CSR 30-261.040, Allowable Costs for State Transportation Aid		TRUE
	В.	The District's school transportation ridership records are maintained in a manner as to accurately disclose in all material respects the average number of regular riders transported		TRUE
	C.	Based on the ridership records, the average number of students (non-disabled K-12, K-12 students with disabilities and career education) transported on a regular basis (ADT) was:		
		Eligible ADT	#	10,093.00
		Ineligible ADT	#	633.50
	D.	The District's transportation odometer mileage records are maintained in a manner as to accurately disclose in all material respects the eligible and ineligible mileage for the year.		TRUE
	E.	Actual odometer records show the total District-operated and contracted mileage for the year was:	#	1,928,734
		Of this total, the eligible non-disabled and students with disabilities route miles and the ineligible non-route <u>and</u> disapproved miles (combined) was:		
		Eligible Miles	#	1,695,797
		• Ineligible Miles (Non-Route/Disapproved)	#	232,937
	F.	Number of days the District operated the school transportation system during the regular school year:		175

WENTZVILLE R-IV SCHOOL DISTRICT SCHEDULE OF STATE FINDINGS YEAR ENDED JUNE 30, 2018

I. CHAPTER 67 RSMO (BUDGET STATUTE)

Chapter 67 RSMo requires that each political subdivision of the State of Missouri adopts an annual budget, itemized by fund. It further requires that in no event shall the total proposed expenditures from any fund exceed the estimated revenues to be received plus any unencumbered balance or less any deficit estimated for the beginning of the budget year.

There were no state findings for the fiscal year ended June 30, 2018.





Daniel Jones & Associates

MEMBERS OF MISSOURI SOCIETY OF CPA'S AMERICAN INSTITUTE OF CPA'S

CERTIFIED PUBLIC ACCOUNTANTS

REPORT ON INTERNAL CONTROL OVER FINANCIAL REPORTING AND ON COMPLIANCE AND OTHER MATTERS BASED ON AN AUDIT OF FINANCIAL STATEMENTS PERFORMED IN ACCORDANCE WITH GOVERNMENT AUDITING STANDARDS

INDEPENDENT AUDITOR'S REPORT

To the Members of the Board of Education Wentzville R-IV School District

We have audited, in accordance with the auditing standards generally accepted in the United States of America and the standards applicable to financial audits contained in *Government Auditing Standards* issued by the Comptroller General of the United States, the financial statements of the governmental activities and each major fund of Wentzville R-IV School District ("District"), as of and for the year ended June 30, 2018, and the related notes to the financial statements, which collectively comprise the District's basic financial statements, and have issued our report thereon dated November 30, 2018.

Internal Control Over Financial Reporting

In planning and performing our audit of the financial statements, we considered the District's internal control over financial reporting (internal control) to determine the audit procedures that are appropriate in the circumstances for the purpose of expressing our opinions on the financial statements, but not for the purpose of expressing an opinion on the effectiveness of the District's internal control. Accordingly, we do not express an opinion on the effectiveness of the District's internal control.

A deficiency in internal control exists when the design or operation of a control does not allow management or employees, in the normal course of performing their assigned functions, to prevent, or detect and correct, misstatements on a timely basis. A material weakness is a deficiency, or a combination of deficiencies, in internal control, such that there is a reasonable possibility that a material misstatement of the District's financial statements will not be prevented, or detected and corrected on a timely basis. A significant deficiency is a deficiency, or a combination of deficiencies, in internal control that is less severe than a material weakness, yet important enough to merit attention by those charged with governance.

Our consideration of internal control was for the limited purpose described in the first paragraph of this section and was not designed to identify all deficiencies in internal control that might be material weaknesses or significant deficiencies. Given these limitations, during our audit we did not identify any deficiencies in internal control that we consider to be material weaknesses. However, material weaknesses may exist that have not been identified.

Compliance and Other Matters

As part of obtaining reasonable assurance about whether the District's financial statements are free from material misstatement, we performed tests of its compliance with certain provisions of laws, regulations, contracts, and grant agreements, noncompliance with which could have a direct and material effect on the determination of financial statement amounts. However, providing an opinion on compliance with those provisions was not an objective of our audit, and accordingly, we do not express such an opinion. The results of our tests disclosed no instances of noncompliance or other matters that are required to be reported under *Government Auditing Standards*.

3510 JEFFCO BOULEVARD • SUITE 200 • ARNOLD, MISSOURI 63010-3999 • 636-464-1330 • FAX 636-464-3076

Purpose of this Report

The purpose of this report is solely to describe the scope of our testing of internal control and compliance and the results of that testing, and not to provide an opinion on the effectiveness of the District's internal control or on compliance. This report is an integral part of an audit performed in accordance with *Government Auditing Standards* in considering the entity's internal control and compliance. Accordingly, this communication is not suitable for any other purpose.

Daniel Jones & Associates

DANIEL JONES & ASSOCIATES, P.C. CERTIFIED PUBLIC ACCOUNTANTS ARNOLD, MISSOURI

November 30, 2018



MEMBERS OF MISSOURI SOCIETY OF CPA'S AMERICAN INSTITUTE OF CPA'S

CERTIFIED PUBLIC ACCOUNTANTS

REPORT ON COMPLIANCE FOR EACH MAJOR FEDERAL PROGRAM AND REPORT ON INTERNAL CONTROL OVER COMPLIANCE REQUIRED BY THE UNIFORM GUIDANCE

INDEPENDENT AUDITOR'S REPORT

To the Members of the Board of Education Wentzville R-IV School District

Report on Compliance for Each Major Federal Program

We have audited Wentzville R-IV School District's ("District") compliance with the types of compliance requirements described in the *OMB Compliance Supplement* that could have a direct and material effect on each of the District's major federal programs for the year ended June 30, 2018. The District's major federal programs are identified in the summary of auditor's results section of the accompanying schedule of findings and questioned costs.

Management's Responsibility

Management is responsible for compliance with federal statutes, regulations, and the terms and conditions of its federal awards applicable to its federal programs.

Auditor's Responsibility

Our responsibility is to express an opinion on compliance for each of the District's major federal programs based on our audit of the types of compliance requirements referred to above. We conducted our audit of compliance in accordance with auditing standards generally accepted in the United States of America; the standards applicable to financial audits contained in *Government Auditing Standards*, issued by the Comptroller General of the United States; and the audit requirements of Title 2 *U.S. Code of Federal Regulations* Part 200, *Uniform Administrative Requirements, Cost Principles, and Audit Requirements for Federal Awards* (Uniform Guidance). Those standards and the Uniform Guidance require that we plan and perform the audit to obtain reasonable assurance about whether noncompliance with the types of compliance requirements referred to above that could have a direct and material effect on a major federal program occurred. An audit includes examining, on a test basis, evidence about the District's compliance with those requirements and performing such other procedures as we considered necessary in the circumstances.

We believe that our audit provides a reasonable basis for our opinion on compliance for each major federal program. However, our audit does not provide a legal determination of the District's compliance.

Opinion on Each Major Federal Program

In our opinion, the District complied, in all material respects, with the types of compliance requirements referred to above that could have a direct and material effect on each of its major federal programs for the year ended June 30, 2018.

Report on Internal Control Over Compliance

Management of the District is responsible for establishing and maintaining effective internal control over compliance with the types of compliance requirements referred to above. In planning and performing our audit of compliance, we considered the District's internal control over compliance with the types of requirements that could have a direct and material effect on each major federal program to determine the auditing procedures that are appropriate in the circumstances for the purpose of expressing an opinion on compliance for each major federal program and to test and report on internal control over compliance in accordance with the Uniform Guidance, but not for the purpose of expressing an opinion on the effectiveness of internal control over compliance. Accordingly, we do not express an opinion on the effectiveness of the District's internal control over compliance.

A deficiency in internal control over compliance exists when the design or operation of a control over compliance does not allow management or employees, in the normal course of performing their assigned functions, to prevent, or detect and correct, noncompliance with a type of compliance requirement of a federal program on a timely basis. A material weakness in internal control over compliance is a deficiency, or a combination of deficiencies, in internal control over compliance, such that there is a reasonable possibility that material noncompliance with a type of compliance requirement of a federal program will not be prevented, or detected and corrected, on a timely basis. A significant deficiency in internal control over compliance is a deficiency, or a combination of deficiencies, in internal control over compliance with a type of compliance requirement of a federal program that is less severe than a material weakness in internal control over compliance, yet important enough to merit attention by those charged with governance.

Our consideration of internal control over compliance was for the limited purpose described in the first paragraph of this section and was not designed to identify all deficiencies in internal control over compliance that might be material weaknesses or significant deficiencies. We did not identify any deficiencies in internal control over compliance that we consider to be material weaknesses. However, material weaknesses may exist that have not been identified.

The purpose of this report on internal control over compliance is solely to describe the scope of our testing of internal control over compliance and the results of that testing based on the requirements of the Uniform Guidance. Accordingly, this report is not suitable for any other purpose.

Daniel Jones & Associates

DANIEL JONES & ASSOCIATES, P.C. CERTIFIED PUBLIC ACCOUNTANTS ARNOLD, MISSOURI

November 30, 2018

WENTZVILLE R-IV SCHOOL DISTRICT SCHEDULE OF EXPENDITURES OF FEDERAL AWARDS YEAR ENDED JUNE 30, 2018

FEDERAL GRANTOR/ PASS-THROUGH	FEDERAL CFDA NUMBER	PASS-THROUGH ENTITY NUMBER	PASSED THROUGH TO SUBRECIPIENTS	TOTAL FEDERAL EXPENDITURES
Cash Federal Expenditures				
DEPARTMENT OF EDUCATION				
Passed Through State Department of Elementary and Secondary Education				
Special Education Cluster				
Early Childhood Special Education	84.173A	092-089	\$ -	\$ 168,872.00
Special Education, Part B	84.027A	092-089	-	2,273,001.26
High Need Fund	84.027A	092-089	-	58,792.26
Early Childhood Special Education Total Special Education Cluster	84.027A	092-089		589,819.00 3,090,484.52
Title I Cluster				
Title I Grants to Local Education Agencies	84.010A	092-089	-	891,952.51
Total Title I Cluster			-	891,952.51
Career and Technical Education - Basic Grants to States	84.048	092-089		4,425.89
Title IV	84.424	092-089	-	10,228.17
State-Wide Collaborative Work Initiative	84.323A	092-089	_	67,031.56
Title III - LEP	84.365A	092-089	_	22,952.67
Title II, Part A - ESEA	84.367A	092-089	-	130,779.28
Grants for State Assessments and Related Activities	84.369A	092-089		650.67
	Total Dep	artment of Education	-	4,218,505.27
U.S. DEPARTMENT OF AGRICULTURE				
Passed Through State Department of Elementary and Secondary Education				
Child Nutrition Cluster				
National School Lunch Program	10.555	092-089	-	1,530,275.48
National School Snack Program	10.555	092-089	-	10,238.00
National School Breakfast Program	10.553	092-089	-	274,451.19
Non-Cash Federal Expenditures				
Passed Through State Department of Elementary and Secondary Education				
Donated Foods	10.555	092-089		403,577.60
Total Child Nutrition Cluster			-	2,218,542.27
Passed Through State Department Health and Senior Services				
Child and Adult Care Food Program	10.558	3M0300305		8,135.90
	Total Depa	rtment of Agriculture	-	2,226,678.17
TOTAL EX	XPENDITURES OF	FEDERAL AWARDS	\$ -	\$ 6,445,183.44

WENTZVILLE R-IV SCHOOL DISTRICT NOTES TO THE SCHEDULE OF EXPENDITURES OF FEDERAL AWARDS FOR THE YEAR ENDED JUNE 30, 2018

NOTE 1 – BASIS OF PRESENTATION

The accompanying Schedule of Expenditures of Federal Awards (the "Schedule") includes the federal award activity of the Wentzville R-IV School District under programs of the federal government for the year ended June 30, 2018. The information in this Schedule is presented in accordance with the requirements of Title 2 U.S. Code of Federal Regulations Part 200, *Uniform Administrative Requirements, Cost Principles, and Audit Requirements for Federal Awards* (Uniform Guidance). Because the Schedule presents only a selected portion of the operations of the District, it is not intended to and does not present the financial position, changes in net assets, or cash flows of the District.

NOTE 2 – SUMMARY OF SIGNIFICANT ACCOUNTING POLICIES

Expenditures reported on the Schedule are reported on the modified-cash basis of accounting. Such expenditures are recognized following either the cost principles contained in the Uniform Guidance, wherein certain types of expenditures are not allowable or are limited as to reimbursement. Negative amounts shown on the Schedule represent adjustments or credits made in the normal course of business to amounts reported as expenditures in prior years.

NOTE 3 – INDIRECT COST RATE

The District has not elected to use the 10-percent de minimis indirect cost rate allowed under the Uniform Guidance.

NOTE 4 - BASIS OF ACCOUNTING

The accompanying Schedule of Expenditures of Federal Awards is presented using the modified cash basis of accounting.

NOTE 5 - RELATIONSHIP TO ACCOMPANYING FINANCIAL STATEMENTS

Federal awards are reported in the District's accompanying financial statements as follows:

Federal Sources	
General Fund	\$ 2,814,334.98
Special Revenue Fund	2,276,717.59
Debt Service Fund	141,622.56
Capital Projects Fund	 4,722.00
	\$ 5,237,397.13

NOTE 6 - RELATIONSHIP TO FEDERAL FINANCIAL REPORTS

Amounts reported in the accompanying schedule agree with the amounts reported in the related federal financial reports except for changes made to reflect amounts in accordance with generally accepted accounting principles, as applicable to the modified cash basis of accounting.

WENTZVILLE R-IV SCHOOL DISTRICT NOTES TO THE SCHEDULE OF EXPENDITURES OF FEDERAL AWARDS FOR THE YEAR ENDED JUNE 30, 2018

NOTE 7 -MATCHING REVENUES

For those funds that have matching revenues and state funding, federal expenditures were determined by deducting matching revenues from total expenditures.

NOTE 8 – NON-CASH PROGRAMS

The commodities received, which are non-cash revenues, are valued using prices provided by the United States Department of Agriculture.

NOTE 9 – SUBRECIPIENTS

The District provided no federal awards to subrecipients during the year ended June 30, 2018.

WENTZVILLE R-IV SCHOOL DISTRICT SCHEDULE OF FINDINGS AND QUESTIONED COSTS FOR THE YEAR ENDED JUNE 30, 2018

I.	SUMMARY OF AUDITOR'S RESULTS							
	A.	Fina	ancial Statements					
		1.	Type of auditor's report issued	ditor's report issued: Unmodified – Modified Cash Basis				
		2.	Internal control over financial reporting:					
			a. Material weakness(es) ide	entified?	Yes	X	No	
			b. Significant deficiency(ies) identified?	Yes	_X_	None Reported	
		3.	Noncompliance material to fina noted?	ancial statements	Yes	X	No	
	В.	B. Federal Awards						
		1.	Internal control over major fed	control over major federal programs:				
			a. Material weakness(es) ide	auditor's report issued on compliance for major fit findings disclosed that are required to be in accordance with 2 CFR 200.516(a)?		X	No	
			b. Significant deficiency(ies			X	None Reported	
		2.	Type of auditor's report issued			grams:	Unmodified	
		3.	•			X	No	
4. Id			Identification of major federal programs:					
			CFDA Number(s):	Name of Federal Pro		ogram or Cluster:		
			10.555, 10.553 84.010A	Child Nutrition Cluster Title I Grants to Local Education Agencies				

Dollar threshold used to distinguish between type A and type B programs: \$\,\) \\$ 750,000

____ Yes <u>X</u> No

Auditee qualified as low-risk auditee?

5.

6.

WENTZVILLE R-IV SCHOOL DISTRICT SCHEDULE OF FINDINGS AND QUESTIONED COSTS FOR THE YEAR ENDED JUNE 30, 2018

II. FINANCIAL STATEMENT FINDINGS

There were no financial statement findings for the year ended June 30, 2018.

III. FEDERAL AWARD FINDINGS AND QUESTIONED COSTS

There were no findings and questioned costs related to federal awards for the year ended June 30, 2018.

WENTZVILLE R-IV SCHOOL DISTRICT SUMMARY SCHEDULE OF PRIOR YEAR FINDINGS FOR THE YEAR ENDED JUNE 30, 2018

I. FINANCIAL STATEMENT FINDINGS

There were no financial statement findings for the year ended June 30, 2017.

II. FEDERAL AWARD FINDINGS AND QUESTIONED COSTS

There were no findings and questioned costs related to federal awards for the year ended June 30, 2017.